
2017 Ridgeline





Life isn't about a white picket fence with a two car garage. It's not about watching the seconds tick by until the clock says you're done for the day. It's about discovery. Making the unfamiliar feel familiar. Turning sunsets into sunrises with friends new and old along for the ride. It's about starting an adventure and finding out where you'll end up. It's about the journey and that starts right here.

Overview 01 **Honda Sensing™ Technologies** 15

Exterior 03 Safety 17
Seating / Interior Amenities 05 Accessories 19

Black Edition 07 The Power of Dreams 21
Technology 09 Warranty 22

Cargo 11 Specs 23-25
Performance & Efficiency 13 Colours & Trims 26



FIND YOURSELF







FIND A KILLER VIEW

Country-born, city-driven.

The hard-working 2017 Ridgeline is back, ready to take on practically anything you or the road can throw at it. Sure, we've made it more capable with a longer, wider bed, and upped its performance, but we've also made it way more fun. It's proud to be even nerdier with innovative features like Apple CarPlay™1.2/ Android Auto™¹.², an available Truck-Bed Audio System™ and standard Honda Sensing™ technologies, designed to make it more aware of the road. If you like your toys to look as good as they work, then the Ridgeline is the truck for you.

other amounts charged by your wireless carrier.

None of the features we describe are intended to replace the driver's responsibility to exercise due care while driving. Drivers should not use
handheld devices or operate certain vehicle features unless it is safe and legal to do so. Some features have technological limitations. For additional
feature information, limitations and restrictions, please visit www.honda.ca/disclaimers and refer to the vehicle's Owner's Manual.
 Only compatible with certain devices and operating systems. Cellular data and/or voice charges may apply, including roaming charges and/or

Who said real trucks can't have curves?

Just because the Ridgeline has a pretty face doesn't mean it's a stranger to hard work. The UV-stabilized and scratch-resistant bed is engineered to keep your Ridgeline looking fresh every day. It works around the clock to help protect your ride from any ticks, dings or scrapes. No matter where you are, hold down the fort with eight heavy-duty tie-down cleats to help keep everything in its place. When you need to be seen, available projector-beam LED headlights help to make sure your presence is known. On hot days, you'll love opening the one-touch power moonroof with tilt feature. It'll get fresh air circulating and let you soak up some sun. Who would've thought a truck could look this good? Well, we did.

Key Feature: Available power-sliding rear cabin window with defroster

HOUR ONE:
 HIKE A MOUNTAINTOP


430

HOUR TWO:
 FEEL ON TOP OF THE WORLD













EAT IN A TRAIN CAR






Keep your distance outside. And inside.

If you thought the bed was roomy, wait until you're inside the cabin. The Ridgeline sports segment-leading interior spaces, making it one of the largest and most versatile cabins out there. For anything coming along for the ride, the 60/40 lift-up rear seat bends over backwards to help you store the stuff you don't want hauled in the bed. On those cold days to the ski hill or on the job, you and your lucky passengers will forget how you lived without heated front seats or available heated rear seats. For those fickle passengers in the front and back, the available tri-zone automatic climate control helps settle any arguments on the perfect temperature by letting them choose their own. The best part of your A to B won't be arriving. It'll be getting there.











 SEE IT ONE LAST TIME FROM YOUR REARVIEW

It's back in black.

No matter where you're going, you'll always look like you're dressed for a night out. The Black Edition Ridgeline may be new, but it's already a classic. Outside, the black chrome grille bar, black door handles and 18" black aluminum-alloy wheels complement its uniformed yet aggressive new look. Inside, Black Edition seat stitching and floor mats add sophistication to the interior. Red ambient lighting in the foot well, door pocket and cup holders give it some flare and personality. The Black Edition Ridgeline isn't just tough. Some would even call it fancy.

Key Features: Black bumper skid garnish | Black Edition grille emblem

Grown ups still like to play with toys.

1

Available Truck-Bed Audio System™.

You've heard the saying before: Business in the front, party in the back. This couldn't be truer for the available Truck-Bed Audio System™. Whether you're camping, hanging out at a park with friends or catching some rays, nothing beats turning your favourite songs into the soundtrack of your life.



8" Display Audio System¹ with Apple CarPlay^{TM1,2}/ Android Auto^{TM1,2}.

The 8" Display Audio System sits front and centre of your rig. It'll let you play your music loud and proud, use your navigation features and access your settings with a pinch, swipe and tap. Plus, it'll now connect you to more of the world you're leaving behind with Apple CarPlay™ and Android Auto™, which put some of your apps right on your display.



Available 150-watt/400-watt truck-bed power outlet.

The Ridgeline has plenty of power under the hood and plenty of power in the bed. The available truck-bed power outlet can help to keep some of your plug-ins fully juiced, whether it's a power tool, a floodlight or plugging in a flatscreen for an outdoor movie night.



Available Honda LaneWatch™ blind spot information system¹.

Get to know the road, better. The available Honda LaneWatch™ blind spot information display is designed to help you see what's in your blind spot. Once you've signaled right, your Display Audio System shows your right blind spot onscreen with a direct feed from a camera mounted under the passenger-side mirror. You'll see nearly four times more of the road than just using your side mirror.



7" colour TFT centre meter display.

Connect to your truck on a deeper level with the 7" colour TFT centre meter display. Besides displaying your vehicle's speed and tachometer, it also houses important vehicle information, like engine oil life, trip range and warning messages. Plus, you'll see your audio information and turn-by-turn directions when equipped with the available Honda Satellite-Linked Navigation System^{TM1,3}.



Available Honda Satellite-Linked Navigation System™1,3.

This thing knows maps like the back of its screen. The available Honda Satellite-Linked Navigation System™ with bilingual Voice Recognition is at your beck and call. Aside from turn-by-turn directions, it also guides you with improved graphics, 3D landmark displays, highway signs, speed limit display, arrival time and lane guidance.













TECHNOLOGY

None of the features we describe are intended to replace the driver's responsibility to exercise due care while driving. Drivers should not use
handheld devices or operate certain vehicle features unless it is safe and legal to do so. Some features have technological limitations. For additional
feature information. Limitations and restrictions, please visit www.honda.ca/disclaimers and refer to the vehicle's Owner's Manual.


feature information, limitations and restrictions, please visit www.honda.ca/disclaimers and refer to the vehicle's Owner's Manual.

2. Only compatible with certain devices and operating systems. Cellular data and/or voice charges may apply, including roaming charges and/or other amounts charged by your wireless carrier.

^{3.} Map database covers major metropolitan areas in Canada and the 48 contiguous U.S. states.



• SLEEP UNDER DAYLIGHT









SET UP CAMP AT DAYLIGHT

● LOAD UP AT DAYLIGHT

No job too small, medium or XL.

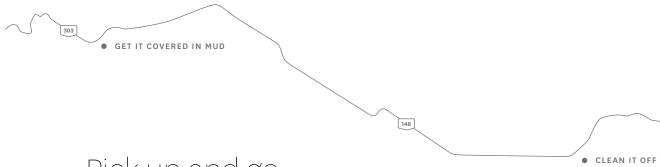
The Ridgeline has your back, quite literally. It's there to hold on to practically anything you're packing in the back while you hold on to the wheel up front. After you've enjoyed the comforts of the cabin, you'll feel even more comfortable knowing that the lockable In-Bed Trunk™ helps to protect anything you store in it. To make a good thing even better, the bed is now longer and wider (5'4" x 5') with 4'2" of clearance between the wheel wells. Whether it's a kayak, a sheet of drywall or strapping in the ATV, the dual-action tailgate opens up to make storing and securing your gear a snap¹. Like a good friend, the Ridgeline is always ready to help you move.

Key Feature: Segment-exclusive 4'2" flat bed space









Pick up and go.

Whether you're tackling endless DIY projects, hauling the family to the cottage or powering through your 9 to 5, the Ridgeline is right there by your side. The 3.5-litre, Direct Injection i-VTEC® V6 engine with 280 hp¹ and 262 lb.-ft of torque¹ gives you enough power to keep you and your passengers in the back of your seats. Teamed up with the Intelligent Variable Torque Management (i-VTM4™) AWD system, Ridgeline is designed to deliver the performance you want and responsiveness you need. If you're taking the road less travelled or the weather's uncooperative, the Intelligent Traction Management System lets you choose between Normal, Snow, Mud or Sand modes to help keep you grounded. The Ridgeline is only limited by what you can throw at it.

Key Feature: Segment-exclusive torque vectoring AWD



Senses the unknown, then makes it known.

The Honda Sensing[™] technologies are designed to help make your drive safer. With intuitive technology and design, we've created a way forward that we can all feel good about. Whether you're driving or sitting in the passenger seat, feel confident in the latest in safety innovation from Honda.



Forward Collision Warning (FCW) system.

The FCW system¹ that is integrated with CMBS® is designed to detect the presence of vehicles in front of you and issue alerts if you're approaching with too much speed. If you fail to respond to the alerts, the CMBS® is triggered into operation.



Collision Mitigation Braking System™ (CMBS®).

To help reduce the likelihood or severity of a frontal impact, the CMBS^{®1} is engineered to apply brake pressure if you don't slow down when it senses you're at risk of a collision. If it still senses an imminent collision, CMBS[®] is designed to brake firmly.



Lane Departure Warning (LDW) system.

The LDW system¹ is designed to monitor vehicle lane position and alert you if your vehicle drifts into a new lane when you haven't signaled.



Lane Keeping Assist System (LKAS).

The LKAS¹ is engineered to gently correct your steering if you begin to leave a detected lane without signaling, applying torque progressively to the steering to help guide you back to the centre of the lane.



Road Departure Mitigation (RDM) system.

The Road Departure Mitigation system¹ is designed to help steer and even apply the brakes to help keep the vehicle from leaving the road.



Adaptive Cruise Control (ACC).

The available ACC system¹ is designed to keep a set speed and set following interval behind the vehicle detected ahead of yours.



^{1.} None of the features we describe are intended to replace the driver's responsibility to exercise due care while driving. Drivers should not use handheld devices or operate certain vehicle features unless it is safe and legal to do so. Some features have technological limitations. For additional feature information, limitations and restrictions, please visit www.honda.ca/disclaimers and refer to the vehicle's Owner's Manual

Solid on safety.

At Honda, we strive to provide a high level of standard safety features to help ensure the safety of occupants, other drivers and even pedestrians. This added peace of mind helps our drivers maintain the confidence to enjoy every road to the fullest.

PASSIVE SAFETY



Advanced Compatibility Engineering™ (ACE™) body structure

The highly innovative, next generation Advanced Compatibility Engineering™ (ACE™) body structure is engineered to help disperse frontal impact energy to enhance occupant protection, while more effectively controlling it in severe collisions to help prevent intrusion into the passenger cabin.



HondaLink™ Assist Automatic Emergency Response System

The HondaLink Assist Automatic Emergency Response System^{1,3,4} helps you get the help you need when you need it most. If the airbags deploy, your Display Audio System¹ is engineered to automatically attempt to put you on a call with an operator who will forward your location to first responders if needed. It works with any compatible Bluetooth®-paired phone as long as it has reception, does not require a subscription and gives you added peace of mind while you're on the road.



Seat belt safety

The Ridgeline helps prepare you for the unexpected with 3-point height-adjustable front seat belts with automatic tensioning system, and 3-point rear seat belts.



Child safety

The Ridgeline features childproof rear door locks, as well as rear seat Lower Anchors and Tethers for Children (LATCH), which give you a simple and convenient method to install compatible child safety seats without using the vehicle's seat belt system.



Pedestrian safety

Innovative pedestrian safety features include an energy-absorbing hood and front fenders and deformable wiper pivots.



Six standard airbags

The cabin of the Ridgeline contains six standard airbags. It features dual-stage, multiple-threshold front airbags, as well as side curtain airbags with rollover sensors, which are designed to deploy the side curtain airbags in the event of a rollover. Plus, it has Smartvent™ side airbags, which are designed to deploy safely in a manner that mitigates the risk of injury to out-of-position or smaller occupants.



Solid frame structure

Like all Honda trucks, the Ridgeline is built with a rigid unit-body frame for added strength, stability and vehicle handling.



ACTIVE SAFETY



Controlled braking

To assist with safe stopping, the 4-wheel Anti-lock Braking System¹ (ABS) is designed to help you maintain control under hard braking conditions, while Electronic Brake-force Distribution (EBD) helps to optimize braking power based on weight distribution inside the vehicle. In addition, Brake Assist is engineered to help improve braking performance by applying brake pressure when a panic stop is detected.



Tire Pressure Monitor System (TPMS)

To promote enhanced safety and fuel efficiency, the Tire Pressure Monitoring System² continually checks the air pressure in each tire. If pressure drops in any tire, the driver receives a dashboard alert.



Vehicle Stability Assist (VSA®) with Traction Control

Vehicle Stability Assist¹ with Traction Control is designed to sense and help correct oversteer and understeer scenarios to enhance handling and cornering stability, while Traction Control is designed to minimize wheel spin when accelerating on loose or slippery surfaces, helping to inspire greater driver confidence.



Hill Start Assist1

When you take your foot off the brake, this feature is engineered to temporarily maintain brake pressure to help prevent your Ridgeline from starting to roll backwards when stopped on an incline.

None of the features we describe are intended to replace the driver's responsibility to exercise due care while driving. Drivers should not use
handheld devices or operate certain vehicle features unless it is safe and legal to do so. Some features have technological limitations.
For additional feature information, limitations and restrictions, please visit www.honda.ca/disclaimers and refer to the vehicle's Owner's Manual.
 For optimal tire wear and performance, the pressure should be checked regularly with a tire gauge. Do not rely solely on the monitor system.

^{3.} Only compatible with certain devices and operating systems. Cellular data and/or voice charges may apply, including roaming charges and/or other amounts charged by your wireless carrier.

and/or other amounts charged by your wireless carrier.

4. Operation requires wireless mobile phone to be paired with the vehicle. Operation is dependent upon cellular data and/or voice connection availability and GPS satellite signal reception.





















Accessories

18" alloy wheel, SBC
18" alloy wheel, machine-painted
Ashtray, cup-holder style
All-season floor mats (high wall)
Bed extender
Bed extender (motorcycle)
Bike attachment – Trailer hitch mount
Bike attachment – Upright roof mount
Body side molding
Cargo net – Trunk bed
Cargo net – In-Bed Trunk™
Door edge film
Door edge guards
Door sill trim, illuminated (front doors)
Door visor

Engine block heater
Fender garnish
Fog lights
Front grille
Front metal skid plate
Full nosemask
Hard tonneau cover
Heated steering wheel
Hood edge deflector (low profile)
Hood edge deflector
In-Bed Trunk™ carpet
In-Bed Trunk™ divider
Lower door garnish, chrome
Moonroof visor
Paint pen

Rear back-up sensor attachment
Rear back-up sensors
Rear seat cover, 2nd row
Rear under seat storage system
Roof rack box, short
Roof rack rails, black
Roof rack rails, silver
Roof rack, crossbars
Roof rack, ski attachment
Roof rack, snowboard attachment
Running boards, chrome
Running boards, die cast
Running boards, with light
Tailgate tent

Trailer hitch ball 1%"
Trailer hitch ball 2"
Trailer hitch towing kit
Trailer hitch harness
Wheel locks

Protection package

All-season floor mats (high wall) Rear under seat storage system

Utility package - BlackRoof rack rails, black
Running boards, chrome

Utility package - Silver

Running boards, chrome

Roof rack rails, silver

Style package

18" alloy wheel, machine-painted Front grille Fender garnish Lower door garnish, chrome





















The Power of Dreams, in all their forms.

At Honda, we're committed to being a leader in innovative thinking. It's part of everything we do, from the design of our vehicles to the way we work. We have a proud tradition of turning ideas into products and initiatives that help move and improve people's lives in every conceivable way. Today, our innovation manifests itself in many forms: our revolutionary Earth Dreams™ technology; the race-inspired performance of our motorcycles and automobiles; the world's most advanced humanoid robot, ASIMO; HondaJet, the fastest, highest flying and most fuel-efficient aircraft in its class; and the first full line of fuel-efficient, low-emission, 4-stroke outboard motors. We continually strive to do things others think can't be done, because true innovation comes from daring to dream.

Beyond dreaming up new products, Honda believes we have a responsibility to help preserve our planet. This belief is why we make significant efforts to help ensure preservation of the environment in virtually all of our company's activities. It's why our head office in Markham, Ontario was designed and built to be LEED® (Leadership in Energy and Environmental Design) Gold Certified. It's why our Alliston, Ontario plant is ISO 14001 certified. And it's why Honda, along with our associates and families, has helped plant more than 100,000 trees in Canada over the last 9 years.

As we move forward, we will continue to honour our responsibility and tradition of turning innovative ideas into products that help make our world a better place. That's what we do. That's The Power of Dreams.







We're Here. At Honda, assistance and support are always available. The team of trained technicians at your Honda dealership will help keep your vehicle in terrific shape. If you need more information or assistance relating to your warranty, call us at 1-888-9-HONDA-9. For all of the latest Honda information, including product specifications, pricing, photos and more, visit honda.ca. It has everything you need to "design" your Honda and personalize it with items from a list of quality accessories.

We're Ready to Help. When you purchase a new Honda, you automatically receive Honda Plus Roadside Assistance. This service is available to you, or any authorized driver, 24 hours a day, 7 days a week, anywhere in Canada or the continental United States. Coverage is for 3 years over an unlimited distance and includes a 24-hour toll-free Honda Plus Roadside Assistance number, mechanical breakdown towing, emergency roadside service and many other helpful features. Ask your dealer for more information.

Honda Plus Extended Warranty. Experience added protection with Honda Plus coverage that is behind you for the road ahead. With available coverage options of up to 8 years/200,000 km, you can choose the one that best suits your needs. With a plan this wide-ranging, the only thing that's uncertain is where it will take you.

Honda Financial Services. Whether you buy or lease a Honda, Honda Financial Services can assist you with the process. Ask your dealer which lease or purchase plan best suits your needs.

New Honda Vehicle Warranty. The Honda warranty protection makes Power Train components a minor concern with the Honda 5-year/100,000-km No Nonsense Warranty. In addition to the Honda 5-year/100,000-km No Nonsense Warranty, you and your new Honda are protected by a Honda 3-year/60,000-km Distributor's Warranty as well as an additional series of warranties for such items as emission controls, body corrosion and more.

Genuine Honda Accessories give you the opportunity to fine-tune your new Honda just how you like it. Whether you want to turn up the style, the versatility or the exclusivity, every accessory is designed and built to adhere to the strictest Honda standards. See your dealer for full details.

Genuine Honda Replacement Parts are made to the same exacting standards as original Honda components and are guaranteed by the Genuine Honda Parts Warranty. Using Genuine Honda Parts will help to maintain the quality, reliability and performance of your vehicle.

Always use seat belts and appropriate child seats. Children 12 and under are safest when properly restrained in a rear seat. Properly secure all items stored in the cargo area. Always read the vehicle owner's manual for detailed vehicle operation and feature information.

Honda reserves the right to terminate or change any of the services and/or features listed in this brochure at any time, for any reason. Some features require registration. Certain features may transmit to Honda and/or other service providers a vehicle's location, operating conditions or other information that may be tied to the vehicle identification number (VIN) and can be combined to track a vehicle. For Honda's data use and privacy policy, see www.honda.ca/privacy. Specifications, features, illustrations and equipment shown in this brochure are based upon the latest available information at the time of publication. Although descriptions are believed to be correct, accuracy cannot be guaranteed. Honda reserves the right to make changes at any time, without notice or obligation, in colours, specifications, accessories, materials and models. Some vehicles may be shown with optional equipment. Some vehicles shown may be U.S. models. Canadian specifications may vary. For Android Auto" data use and privacy policy, see Terms and Privacy Policy for Android Auto" appor contact Goggle Inc. at www.google.com. For Apple CarPlay" data use and privacy policy, see Terms and Privacy policy for Apple CarPlay" or contact Apple Inc. at www.gople.com. Aha, the Aha logo, and the Aha trade dress are trademarks or registered trademarks of HARMAN International Industries, used by permission. Android Auto is a trademark of Google Inc. Apple CarPlay, Siri and iPhone are trademarks of Apple Inc., registered in the U.S. and other countries. Bluetooth is a registered trademark of SIG Inc. Blu-ray is a trademark of Blu-ray Disc Association. HomeLink and HandsFreeLink are registered trademarks or trademarks of Johnson Controls Technology. HD Radio" is a proprietary trademark of Riguity Digital Corp. HDMI is a registered trademark of HDMI Licensing LLC. Windows Media is a registered trademark of Microsoft Corporation. LEED® is a registered trademark of HDMI Licensed to the Canada Green Building Council for use in Canada. © 2016 Sirius XM

	LX	SPORT	EX-L	TOURING	BLACK EDITION
3.5-litre, 24-valve, Direct Injection, SOHC, i-VTEC® V6	•	•	•	•	•
Horsepower @ rpm1	280 @ 6000	280 @ 6000	280 @ 6000	280 @ 6000	280 @ 6000
orque (lbft. @ rpm)1	262 @ 4700	262 @ 4700	262 @ 4700	262 @ 4700	262 @ 4700
isplacement (cc)	3471	3471	3471	3471	3471
missions rating	Tier 2 Bin 5	Tier 2 Bin 5	Tier 2 Bin 5	Tier 2 Bin 5	Tier 2 Bin 5
ore and stroke (mm)	89 x 93	89 x 93	89 x 93	89 x 93	89 x 93
ompression ratio	11.5:1	11.5:1	11.5:1	11.5:1	11.5:1
ctive Control Engine Mount (ACM) system	11.0.1	11.0.1	11.0.1	11.0.1	•
co Assist™ system	•	•	•	•	•
	•	•	•	•	•
'ariable Cylinder Management® (VCM®)	•	•	•		
Recommended fuel	Regular	Regular	Regular	Regular	Regular
DRIVETRAIN	LX	SPORT	EX-L	TOURING	BLACK EDITION
6-speed automatic transmission with Grade Logic Control	•	•	•	•	•
CON mode button	•	•	•	•	•
inal drive ratio	4.25	4.25	4.25	4.25	4.25
ntelligent Variable Torque Management (i-VTM4™) AWD system				20	20
ntelligent Traction Management System (Snow/Sand/Mud)	•	_	•		
	•	•	•	•	•
Heavy-duty automatic-transmission cooler	•	•	•	•	•
leavy-duty radiator with dual variable speed fans	•	•	•	•	•
re-wired for trailer brake controller	•	•	•	•	•
owing capacity ²	Available 2,268 kg (5,000 lbs)	Available 2,268 kg (5,000 lbs)	Available 2,268 kg (5,000 lbs)	Available 2,268 kg (5,000 lbs)	Available 2,268 kg (5,000 lbs)
Vired for 7-pin trailer connection	•	•	•	•	•
ODY/SUSPENSION/CHASSIS	LX	SPORT	EX-L	TOURING	BLACK EDITION
8" aluminum-alloy wheels	•	Shark grey		- John No	Black
,			D04F/C0-D10-10F	D04E/C0 D10.10E	
ll-season tires	P245/60 R18 105H	P245/60 R18 105H	P245/60 R18 105H	P245/60 R18 105H	P245/60 R18 105H
pare tire	T165/90 R17	T165/90 R17	T165/90 R17	T165/90 R17	T165/90 R17
gile Handle Assist	•	•	•	•	•
attery Management System	•	•	•	•	•
apless fueling system	•	•	•	•	•
lacPherson strut front suspension	•	•	•	•	•
Iulti-link independent rear suspension	•	•	•		
lectric power-assisted rack-and-pinion steering (EPS)		•	•	•	
tabilizer bars – front/rear (mm)	25/26.5	25/26.5	25/26.5	25/26.5	25/26.5
teering wheel turns, lock-to-lock	3.04	3.04	3.04	3.04	3.04
Power-assisted, ventilated front disc/solid rear disc brakes	•	5.0 1	5.01	0.01	5.51
*			•	•	•
CTIVE SAFETY	LX	SPORT	EX-L	TOURING	BLACK EDITION
I-wheel Anti-lock Braking System³ (ABS)	•	•	•	•	•
Brake Assist		•	•	•	•
Electronic Brake-force Distribution (EBD)	•	•	•		•
Electronic Brake-force Distribution (EBD)	•	•		•	•
Electronic Brake-force Distribution (EBD) Collision Mitigation Braking System™ (CMBS®) (HS*)	•	•	•	•	•
clectronic Brake-force Distribution (EBD) Collision Mitigation Braking System™3 (CMBS®) (HS*) Forward Collision Warning3 (FCW) system (HS*)	•	•	•	•	•
Electronic Brake-force Distribution (EBD) Collision Mitigation Braking System™³ (CMBS®) (HS*) Forward Collision Warning³ (FCW) system (HS*) ane Departure Warning³ (LDW) system (HS*)	•	•	•	•	•
Electronic Brake-force Distribution (EBD) Collision Mitigation Braking System™ (CMBS*) (HS*) Forward Collision Warning³ (FCW) system (HS*) Lane Departure Warning³ (LDW) system (HS*) Road Departure Mitigation³ (RDM) system (HS*)	•	•	•	•	•
electronic Brake-force Distribution (EBD) Collision Mitigation Braking System™3 (CMBS*) (HS*) Forward Collision Warning³ (FCW) system (HS*) Forward Collision Warning³ (LDW) system (HS*) Forward Departure Warning³ (RDM) system (HS*) Forward Departure Mitigation³ (RDM) system (HS*) Forward Collision System (HS*)	•	•	•	•	•
lectronic Brake-force Distribution (EBD) collision Mitigation Braking System ^{™3} (CMBS®) (HS*) orward Collision Warning³ (FCW) system (HS*) ane Departure Warning³ (LDW) system (HS*) oad Departure Mitigation³ (RDM) system (HS*) iill Start Assist³ ED daytime running lights	•	•	•	•	•
lectronic Brake-force Distribution (EBD) collision Mitigation Braking System**3 (CMBS*) (HS*) conward Collision Warning3 (FCW) system (HS*) ane Departure Warning3 (LDW) system (HS*) coad Departure Mitigation3 (RDM) system (HS*) coal Departure Mitigation3 (RDM) system (HS*)	•	•	•	•	•
lectronic Brake-force Distribution (EBD) collision Mitigation Braking System**3 (CMBS*) (HS*) conward Collision Warning3 (FCW) system (HS*) ane Departure Warning3 (LDW) system (HS*) coad Departure Mitigation3 (RDM) system (HS*) coal Departure Mitigation3 (RDM) system (HS*)	•	•	•	•	•
lectronic Brake-force Distribution (EBD) follision Mitigation Braking System**3 (CMBS*) (HS*) forward Collision Warning*3 (FCW) system (HS*) ane Departure Warning*3 (LDW) system (HS*) foad Departure Mitigation*3 (RDM) system (HS*) fill Start Assist*3 ED daytime running lights for Pressure Monitoring System* (TPMS) with tire fill assist	•	•	•	•	•
lectronic Brake-force Distribution (EBD) follision Mitigation Braking System ^{M3} (CMBS*) (HS*) forward Collision Warning³ (FCW) system (HS*) forward Peparture Warning³ (LDW) system (HS*) forward Peparture Mitigation³ (RDM) system (HS*) forward Assist³ for Daytime running lights forward running lights for Pressure Monitoring System⁴ (TPMS) with tire fill assist forward ranier Stability Assist	•	•	•	•	•
lectronic Brake-force Distribution (EBD) follision Mitigation Braking System™³ (CMBS®) (HS®) orward Collision Warning³ (FCW) system (HS®) ane Departure Warning³ (LDW) system (HS®) oad Departure Mitigation³ (RDM) system (HS®) iill Start Assist³ ED daytime running lights aytime running lights ire Pressure Monitoring System⁴ (TPMS) with tire fill assist railer Stability Assist³ ehicle Stability Assist³ (VSA®) with Traction Control		•	•	•	•
lectronic Brake-force Distribution (EBD) ollision Mitigation Braking System™³ (CMBS*) (HS*) orward Collision Warning³ (FCW) system (HS*) ane Departure Warning³ (LDW) system (HS*) oad Departure Mitigation³ (RDM) system (HS*) iill Start Assist³ ED daytime running lights aytime running lights ire Pressure Monitoring System⁴ (TPMS) with tire fill assist railer Stability Assist ehicle Stability Assist³ (VSA*) with Traction Control S* = Feature is a component of the Honda Sensing™ suite of safety and driver assist features	• • • • • • • • • • •		· · · · ·		
lectronic Brake-force Distribution (EBD) collision Mitigation Braking System™³ (CMBS®) (HS®) orward Collision Warning³ (FCW) system (HS®) ane Departure Warning³ (LDW) system (HS®) coad Departure Mitigation³ (RDM) system (HS®) toad Departure Mitigation³ (RDM) system (HS®) till Start Assist³ ED daytime running lights apytime running lights ire Pressure Monitoring System⁴ (TPMS) with tire fill assist railer Stability Assist¹ tehicle Stability Assist³ (VSA®) with Traction Control S³ = Feature is a component of the Honda Sensing™ suite of safety and driver assist features *ASSIVE SAFETY	• • • • • • • • • • • • • • • •	· · · · · · · · · · · · · · · ·		· · · · · · · · · · · · · · · · · · ·	BLACK EDITION
lectronic Brake-force Distribution (EBD) collision Mitigation Braking System™³ (CMBS®) (HS®) orward Collision Warning³ (FCW) system (HS®) ane Departure Warning³ (LDW) system (HS®) coad Departure Mitigation³ (RDM) system (HS®) toad Departure Mitigation³ (RDM) system (HS®) till Start Assist³ ED daytime running lights aytime running lights irre Pressure Monitoring System⁴ (TPMS) with tire fill assist railer Stability Assist tehicle Stability Assist³ tehicle Stability Assist³ vehicle Stability Assist³ tehicle Stability Assist³ tehicle Stability Assist³ vehicle Stabilit	• • • • • • • • • • •		· · · · ·		
Electronic Brake-force Distribution (EBD) Collision Mitigation Braking System™³ (CMBS®) (HS*) Corward Collision Warning³ (FCW) system (HS*) ane Departure Warning³ (LDW) system (HS*) coad Departure Mitigation³ (RDM) system (HS*) dial Start Assist³ ED daytime running lights captime running lights cire Pressure Monitoring System⁴ (TPMS) with tire fill assist crailer Stability Assist rehicle Stability Assist rehicle Stability Assist³ (VSA®) with Traction Control IS³ = Feature is a component of the Honda Sensing™ suite of safety and driver assist features CASSIVE SAFETY I-point rear seat belts cront 3-point seat belts with automatic tensioning system	• • • • • • • • • • • • • • • •	· · · · · · · · · · · · · · · ·		· · · · · · · · · · · · · · · · · · ·	BLACK EDITION
lectronic Brake-force Distribution (EBD) collision Mitigation Braking System™ (CMBS®) (HS®) orward Collision Warning® (FCW) system (HS®) ane Departure Warning® (LDW) system (HS®) coad Departure Mitigation® (RDM) system (HS®) dill Start Assist® ED daytime running lights baytime running lights ire Pressure Monitoring System® (TPMS) with tire fill assist railer Stability Assist tehicle Stability Assist tehicle Stability Assist® (VSA®) with Traction Control IS® = Feature is a component of the Honda Sensing™ suite of safety and driver assist features **ASSIVE SAFETY** -point rear seat belts ront 3-point seat belts with automatic tensioning system childproof rear door locks	• • • • • • • • • • • • • • • •	· · · · · · · · · · · · · · · ·		· · · · · · · · · · · · · · · · · · ·	BLACK EDITION
lectronic Brake-force Distribution (EBD) follision Mitigation Braking System™³ (CMBS®) (HS®) orward Collision Warning³ (FCW) system (HS®) ane Departure Warning³ (LDW) system (HS®) oad Departure Mitigation³ (RDM) system (HS®) fill Start Assist³ ED daytime running lights taytime running lights ire Pressure Monitoring System⁴ (TPMS) with tire fill assist railer Stability Assist¹ tehicle Stability Assist¹ tehicle Stability Assist² ehicle Stability Assist² ehicle Stability assist³ enough System⁴ for Honda Sensing™ suite of safety and driver assist features ASSIVE SAFETY -point rear seat belts ront 3-point seat belts with automatic tensioning system childproof rear door locks roual-stage, multiple-threshold front airbags (SRS)	• • • • • • • • • • • • • • • • • •	· · · · · · · · · · · · · · · ·	• • • • • • • • • • • • • • • • • • •	· · · · · · · · · · · · · · · · · · ·	
lectronic Brake-force Distribution (EBD) follision Mitigation Braking System™³ (CMBS®) (HS®) orward Collision Warning³ (FCW) system (HS®) ane Departure Warning³ (LDW) system (HS®) oad Departure Mitigation³ (RDM) system (HS®) fill Start Assist³ ED daytime running lights taytime running lights ire Pressure Monitoring System⁴ (TPMS) with tire fill assist railer Stability Assist¹ tehicle Stability Assist¹ tehicle Stability Assist² ehicle Stability Assist² ehicle Stability assist³ enough System⁴ for Honda Sensing™ suite of safety and driver assist features ASSIVE SAFETY -point rear seat belts ront 3-point seat belts with automatic tensioning system childproof rear door locks roual-stage, multiple-threshold front airbags (SRS)	• • • • • • • • • • • • • • • • • •	· · · · · · · · · · · · · · · ·	• • • • • • • • • • • • • • • • • • •	· · · · · · · · · · · · · · · · · · ·	
lectronic Brake-force Distribution (EBD) follision Mitigation Braking System™³ (CMBS®) (HS®) orward Collision Warning³ (FCW) system (HS®) ane Departure Warning³ (LDW) system (HS®) oad Departure Mitigation³ (RDM) system (HS®) fill Start Assist³ ED daytime running lights alaytime running lights ire Pressure Monitoring System⁴ (TPMS) with tire fill assist railer Stability Assist tehicle Stability Assist tehicle Stability Assist³ ethicle Stability Assist³ repressure Monitoring System⁴ (TPMS) with tire fill assist railer Stability Assist tehicle Stability Assist repressure Monitoring System⁴ for Pomore Stability Assist tehicle Stability Assist³ repressure Monitoring System⁴ for Pomore Stability Assist features ASSIVE SAFETY -point rear seat belts ront 3-point seat belts with automatic tensioning system thildproof rear door locks total-stage, multiple-threshold front airbags (SRS) tondaLink™ Assist Automatic Emergency Response System³ 5.56	• • • • • • • • • • • • • • • • • • •	· · · · · · · · · · · · · · · ·	EX-L	TOURING	BLACK EDITION
lectronic Brake-force Distribution (EBD) ollision Mitigation Braking System™³ (CMBS®) (HS®) orward Collision Warning³ (FCW) system (HS®) ane Departure Warning³ (LDW) system (HS®) oad Departure Mitigation³ (RDM) system (HS®) iill Start Assist³ ED daytime running lights aytime running lights aytime running lights irier Pressure Monitoring System⁴ (TPMS) with tire fill assist railer Stability Assist¹ ehicle Stability Assist³ (VSA®) with Traction Control S° = Feature is a component of the Honda Sensing™ suite of safety and driver assist features ASSIVE SAFETY -point rear seat belts ront 3-point seat belts with automatic tensioning system hildproof rear door locks ual-stage, multiple-threshold front airbags (SRS) londaLink™ Assist Automatic Emergency Response System³.5.6 lower Anchors and Tethers for Children (LATCH)	• • • • • • • • • • • • • • • • • • •	· · · · · · · · · · · · · · · ·	EX-L	TOURING	BLACK EDITION
lectronic Brake-force Distribution (EBD) follision Mitigation Braking System™³ (CMBS*) (HS*) forward Collision Warning³ (FCW) system (HS*) ane Departure Warning³ (LDW) system (HS*) foad Departure Mitigation³ (RDM) system (HS*) foad Departure Mitigation³ (RDM) system (HS*) foad Departure Mitigation³ (RDM) system (HS*) foat display the system of the system o		· · · · · · · · · · · · · · · ·	EX-L	TOURING	BLACK EDITION
lectronic Brake-force Distribution (EBD) follision Mitigation Braking System™³ (CMBS*) (HS*) forward Collision Warning³ (FCW) system (HS*) ane Departure Warning³ (LDW) system (HS*) oad Departure Mitigation³ (RDM) system (HS*) iiil Start Assist³ ED daytime running lights aytime running lights ire Pressure Monitoring System⁴ (TPMS) with tire fill assist railer Stability Assist ehicle Stability Assist² (VSA*) with Traction Control S² = Feature is a component of the Honda Sensing™ suite of safety and driver assist features ASSIVE SAFETY -point rear seat belts ront 3-point seat belts with automatic tensioning system childproof rear door locks foundaLink™ Assist Automatic Emergency Response System³.5.6 foundaLink™ Assist Automatic Emergency Response System³.5.6 four Anchors and Tethers for Children (LATCH) lext-Generation Advanced Compatibility Engineering™ (ACE™) body structure martvent™ side airbags		· · · · · · · · · · · · · · · ·	EX-L	TOURING	BLACK EDITION
lectronic Brake-force Distribution (EBD) follision Mitigation Braking System™³ (CMBS*) (HS*) forward Collision Warning³ (FCW) system (HS*) ane Departure Warning³ (LDW) system (HS*) foad Departure Mitigation³ (RDM) system (HS*) for Pressure Mitigation³ (RDM) system (HS*) foad Assist Assist foad PMS* foad PMS* foad Mitigation³ (FS*) foad Assist Automatic Emergency Response System³.5.6 foad Assist Automatic Emergen	• • • • • • • • • • • • • • • • • • •	SPORT	EX-L	TOURING	BLACK EDITION
Electronic Brake-force Distribution (EBD) Collision Mitigation Braking System™³ (CMBS®) (HS*) Forward Collision Warning³ (FCW) system (HS*) Cond Departure Warning³ (LDW) system (HS*) Cond Departure Mitigation³ (RDM) system (HS*) Goad Departure Mitigation³ (RDM) system (TDMS) Goad Departure Mitigation³ (RDM) system (HS*) Goad Departure Mitigatio	LX	· · · · · · · · · · · · · · · ·	EX-L	TOURING	BLACK EDITION
Collision Mitigation Braking System™ (CMBS®) (HS*) Collision Mitigation Braking System™ (CMBS®) (HS*) Collision Mitigation Braking System™ (CMBS®) (HS*) Collision Mitigation Braking System (HS*) Collision Mitigation (LDW) Collision Mitigation Mitigation (LDW)	• • • • • • • • • • • • • • • • • • •	SPORT	EX-L	TOURING	BLACK EDITION
Electronic Brake-force Distribution (EBD) Collision Mitigation Braking System™³ (CMBS®) (HS*) Forward Collision Warning³ (FCW) system (HS*) Coad Departure Warning³ (LDW) system (HS*) Coad Departure Mitigation³ (RDM) system (HS*) Hill Start Assist³ ED daytime running lights Coaytime runni	LX	SPORT	EX-L	TOURING TOURING TOURING TOURING	BLACK EDITION BLACK EDITION BLACK EDITION
Collision Mitigation Braking System™³ (CMBS®) (HS*) Collision Mitigation Braking System™³ (CMBS®) (HS*) Convard Collision Warning³ (FCW) system (HS*) Collision Mitigation Braking System™³ (CMBS®) (HS*) Collision Mitigation Braking System (HS*) Collision Warning³ (FCW) system (HS*) Collision Warning³ (LDW) system (HS*) Collision Warning³ (RDM) Collision Warning³ (RDM) syst	LX	SPORT	EX-L	TOURING TOURING TOURING TOURING	BLACK EDITION BLACK EDITION BLACK EDITION
Electronic Brake-force Distribution (EBD) Collision Mitigation Braking System™³ (CMBS®) (HS*) Corward Collision Warning³ (FCW) system (HS*) Coad Departure Warning³ (LDW) system (HS*) Coad Departure Mitigation³ (RDM) system (HS*) Coad Departure Mitigation³ (VDM) system (HS*) Coad Departure Mitigation³ (VDM) system (HS*) Coad Departure Mitigation³ (VDM) system (HS*) Coad Departure Mitigation³ (NDM) system (HS*) Coad Departure Mitigation (HS*) Coad Departure Mitigation (HS*) Coad Departure Mitigation (HS*) Coad Departure Mitig	LX	SPORT	EX-L	TOURING	BLACK EDITION BLACK EDITION BLACK EDITION BLACK EDITION BLACK EDITION
Electronic Brake-force Distribution (EBD) Collision Mitigation Braking System™³ (CMBS®) (HS*) Forward Collision Warning³ (FCW) system (HS*) Anne Departure Warning³ (LDW) system (HS*) Anne Departure Witigation³ (RDM) system (HS*) Anne Departure Mitigation³ (RDM) system (HS*) Anne Departure Mitigation³ (RDM) system (HS*) Hill Start Assist³ ED daytime running lights Captime running lights Captime running lights For Pressure Monitoring System⁴ (TPMS) with tire fill assist Frailer Stability Assist Pehicle Stability Assist Pehicle Stability Assist Pehicle Stability Assist Pehicle Stability Assist Penture is a component of the Honda Sensing™ suite of safety and driver assist features PASSIVE SAFETY Pepoint rear seat belts Fornt 3-point seat belts with automatic tensioning system Childproof rear door locks Dual-stage, multiple-threshold front airbags (SRS) HondaLink™ Assist Automatic Emergency Response System³.5.6 HondaLink™ Assist Aut	LX	SPORT	EX-L	TOURING	BLACK EDITION BLACK EDITION BLACK EDITION BLACK EDITION BLACK EDITION
Electronic Brake-force Distribution (EBD) Collision Mitigation Braking System™³ (CMBS®) (HS*) Corward Collision Warning³ (FCW) system (HS*) ane Departure Warning³ (LDW) system (HS*) coad Departure Mitigation³ (RDM) system (HS*) diad Departure Mitigation³ (RDM) system (HS*) diad System cunning lights Departure Mitigation³ (RDM) system (HS*) distribution of the HS* Distribution of the HS* Control Stability Assist Cehicle Stability Assist Cehicle Stability Assist³ (VSA®) with Traction Control SS* = Feature is a component of the Honda Sensing™ suite of safety and driver assist features CASSIVE SAFETY Depoint rear seat belts Control 3-point seat belts with automatic tensioning system Childproof rear door locks Dual-stage, multiple-threshold front airbags (SRS) Condactink™ Assist Automatic Emergency Response System³.5.6 Conwer Anchors and Tethers for Children (LATCH) Detect-Generation Advanced Compatibility Engineering™ (ACE™) body structure from the side airbags Control Side Control Sid	LX	SPORT	EX-L	TOURING	BLACK EDITION BLACK EDITION BLACK EDITION BLACK EDITION BLACK EDITION

EXTERIOR	LX	SPORT	EX-L	TOURING	BLACK EDITION
Body-coloured door handles	•	•	•	Chrome	Black
Body-coloured heated power door mirrors	•	With painted black base	•	With painted black base	With painted black base
Bumper skid garnish		Black		Silver	Black
Dual-action tailgate	•	•	•	•	•
Fog lights		•	•	•	•
Front and rear splash guards	•	• Oh	• Oh	• Oh ::= :== :	Plant, damen
Front grille bar	Chrome	Chrome	Chrome	Chrome	Black chrome
Front wiper de-icer Heavy-duty tie-down cleats (8)		•	•	•	•
In-Bed Trunk™	•			•	•
Integrated bed lights (2) with auto-off timer	•	•	•	LED	LED
LED taillights	•	•	•	•	•
Memory-linked side mirrors with reverse gear tilt-down				•	•
Mirror-integrated LED turn signal indicators		•	•	•	•
Projector-beam halogen headlights	With auto-on/off	With auto-on/off	With auto-on/off		
Projector-beam LED headlights				With auto-on/off	With auto-on/off
One-touch power moonroof with tilt feature		•	•	•	•
Power folding mirrors				•	•
Power sliding rear cabin window		•	•	•	•
Rain-sensing windshield wipers				•	•
Rear window defroster	•	•	•	•	•
Rear privacy-tinted glass	•	•	•	•	•
Variable intermittent windshield wipers	•	<u> </u>	•	•	•
COMFORT & CONVENIENCE	LX	SPORT	EX-L	TOURING	BLACK EDITION
12-volt power outlets (2)	•	•	•	•	•
150W/400W truck-bed power outlet				•	•
7" colour TFT centre meter display with Driver Information Interface	•	•	•	•	•
Acoustic windshield			•	•	•
Active Noise Cancellation (ANC)	•	•	•	•	•
Ambient lighting (footwell, door pocket, cupholders)				Blue	Red
Auto-dimming rearview mirror			•	•	•
Front and rear parking sensors			•	Novi boood	Novi boood
Compass Conversation mirror with sunglasses holder				Navi-based	Navi-based
Display Audio System³ with Honda Satellite-Linked Navigation System™3.8 and bilingual Voice Recognition	•	•	·	•	•
Door-pocket storage bins	•	•	•	•	•
Driver's and front passenger's seatback pockets		•	•	•	•
Driver's and front passenger's vanity mirrors	•	Illuminated	Illuminated	Illuminated	Illuminated
Exterior temperature indicator		•	•	•	•
Floor mats	Carpet	Carpet	Carpet	Carpet	Black Edition
HandsFreeLink™-bilingual Bluetooth® wireless mobile phone interface ^{3,5}	•	•	•	•	•
with steering-wheel mounted controls HomeLink® remote system 7					
Immobilizer theft-deterrent system		•	•	•	•
Maintenance Minder™ system	•	•		•	•
Multi-angle rearview camera ³ with dynamic guidelines	•			•	•
One-touch turn signals	•	•	•	•	•
Power windows with auto-up/down driver and passenger window	•	•	•	•	•
Proximity key entry system with pushbutton start	•	•	•	•	•
Rear-seat centre armrest	•	•	•	•	•
Rear air vents	•	•	•	•	•
Remote engine starter	•	•	•	•	•
Security system	•	•	•	•	•
Steering wheel-mounted controls (cruise control, audio, telephone, multi-information display)	•	•	•	•	•
Tilt and telescoping steering column	•	•	•	•	•
Tri-zone automatic climate control with air-filtration system					
Walk-away door lock	•	•	•	•	•
SEATING & TRIM	LX	SPORT	EX-L	TOURING	BLACK EDITION
60/40 lift-up rear seat with underseat storage	•	3FORT	EX-L	TOOKING	BLACK EDITION
Driver's seat armrest	•	•	Adjustable	Adjustable	Adjustable
Passenger seat armrest	•	•	Aujustable	Adjustable	Adjustable
Driver's seat with 6-way manual adjustment		· ·	·	Aujustable	Aujustable
Driver's seat with 10-way power adjustment including power lumbar support		•		•	•
Driver's seat position memory				•	•
Heated front seats	•	•	•	•	•
Heated rear seats (outboard positions only)			•	•	•
Heated leather-wrapped steering wheel			•	•	•
Troated teather mapped eteering milest			Dorforated	Perforated	Perforated
Leather-trimmed seating surfaces			Perforated	renorateu	
		•	Periorated	renorated	
Leather-trimmed seating surfaces			•	•	•
Leather-trimmed seating surfaces Passenger's seat with 4-way manual adjustment	•	• 5	• 5	• 5	• 5

ENTERTAINMENT	LX	SPORT	EX-L	TOURING	BLACK EDITION
225-watt AM/FM/CD audio system with MP3/Windows Media® Audio playback capability and 7 speakers including subwoofer	•	•	•		
540-watt AM/FM/CD Premium audio system with MP3/Windows Media® Audio playback capability and 8 speakers including subwoofer				•	•
Apple CarPlay™3,5 / Android Auto™3,5	•	•	•	•	•
Display Audio System³ with HondaLink™3,5	•	•	•	Including Navigation ³	^{1,8} Including Navigation ^{3,8}
Truck-Bed Audio System™				•	•
Bluetooth® Streaming Audio ^{3,5}	•	•	•	•	•
MP3/auxiliary input jack	•	•	•	•	•
HD Radio™9				•	•
USB device connector ⁵	2	2	2	4	4
Siri Eyes Free compatibility ^{3,5}	•	•	•	•	•
SMS text message ^{3,5} / E-mail function ^{3,5}	•	•	•	•	•
Speed-sensitive Volume Control (SVC)	•	•	•	•	•
SiriusXM™ ¹⁰			•	•	•
Wi-Fi tethering ^s	•	•	•	•	•
FUEL ECONOMY ¹¹ (L/100 KM)	LX	SPORT	EX-L	TOURING	BLACK EDITION

i-VTM4™ AWD (City/Hwy/Combined)	12.8/9.5/11.3	12.8/9.5/11.3	12.8/9.5/11.3	12.8/9.5/11.3	12.8/9.5/11.3
DIMENSIONS	LX	SPORT	EX-L	TOURING	BLACK EDITION
Approach/departure angle (degrees)	20.1/22.1	20.1/22.1	20.1/22.1	20.1/22.1	20.1/22.1
Cargo bed length (mm)	1625	1625	1625	1625	1625
Cargo bed width between wheel wells (mm)	1270	1270	1270	1270	1270
Cargo bed depth (mm)	425	425	425	425	425
Curb weight (kg)	2015	2034	2038	2054	2054
Fuel tank capacity (L)	73.8	73.8	73.8	73.8	73.8
Gross vehicle weight rating (kg)	2730	2730	2730	2730	2730
Ground clearance (mm)	200	200	200	200	200
Headroom - front/rear (mm)	1019/986	1003/986	1003/986	1003/986	1003/986
Height (mm)	1798	1798	1798	1798	1798
Hip room - front/rear (mm)	1501/1438	1501/1438	1501/1438	1501/1438	1501/1438
In-Bed Trunk™ capacity (L)	207	207	207	207	207
Legroom – front/rear (mm)	1039/932	1039/932	1039/932	1039/932	1039/932
Length (mm)	5335	5335	5335	5335	5335
Payload capacity (kg)	713	694	690	674	674
Passenger volume (L)	3106	3084	3084	3084	3084
Shoulder room - front/rear (mm)	1575/1562	1575/1562	1575/1562	1575/1562	1575/1562
Track - front/rear (mm)	1678/1677	1678/1677	1678/1677	1678/1677	1678/1677
Turning radius (m)	6.77	6.77	6.77	6.77	6.77
Washer tank capacity (L)	6.0	6.0	6.0	6.0	6.0
Wheelbase (mm)	3180	3180	3180	3180	3180
Width – including mirrors/mirrors folded (mm)	2279/2116	2279/2116	2279/2116	2279/2116	2279/2116

^{1.} Horsepower and torque calculations reflect SAE net, Rev. 08/04, SAE J1349 procedures.
2. Accessory towing kit required. Kits are available at an additional cost as a dealer-installed item. See your Owner's Manual for proper towing operation.
3. None of the features we describe are intended to replace the driver's responsibility to exercise due care while driving. Drivers should not use handheld devices or operate certain vehicle features unless it is safe and legal to do so. Some features have technological limitations. For additional feature information, limitations and restrictions, please visit www.honda.ca/disclaimers and refer to the vehicle's Owner's Manual.
4. For optimal tire wear and performance, the pressure should be checked regularly with a tire gauge. Do not rely solely on the monitor system.
5. Only compatible with certain devices and operating systems. Cellular data and/or voice charges may apply, including roaming charges and/or other amounts charged by your wireless carrier.
6. Operation requires wireless mobile phone to be paired with the vehicle. Operation is dependent upon cellular data and/or voice connection availability and GPS satellite signal reception.
7. HomeLink® can be programmed with codes of up to three remote-control devices (e.g., garage-door opener, home security system, etc.).
8. Map database covers major metropolitan areas in Canada and the 48 contiguous U.S. states.
9. Coverage varies by market.
10. Only available in certain areas. Includes a no-charge trial of three months.
11. Estimated fuel consumption based on Government of Canada's 5-cycle testing method. Your actual fuel consumption will vary based on driving habits and other factors – use for comparison only. For more information on 5-cycle testing, visit http://vehicles.nrcan.gc.ca.

Trims

RIDGELINE LX

KEY FEATURES:

- 3.5-litre, 24-valve, Direct Injection, SOHC, i-VTEC® V6 engine
- Variable Cylinder Management® (VCM®)
- Intelligent Variable Torque Management (i-VTM4™) AWD system
- Intelligent Traction Management System
- 6-speed automatic transmission with Grade Logic Control
- 18" aluminum-alloy wheels
- 2,268 kg (5,000 lbs) towing capacity¹
- In-Bed Trunk™
- Dual-action tailgate
- 60/40 lift-up rear seat with underseat storage
- Heated front seats
- Front wiper de-icer
- · Remote engine starter
- Body-coloured heated power door mirrors
- · Body-coloured door handles
- Collision Mitigation Braking System™ (CMBS®) (HS*)
- Forward Collision Warning² (FCW) system (HS*) • Lane Departure Warning² (LDW) system (HS*)
- Road Departure Mitigation² (RDM) system (HS*)
- Adaptive Cruise Control² (ACC) (HS*)
- Lane Keeping Assist System² (LKAS) (HS*)
- Hill Start Assist²
- Multi-angle rearview camera² with dynamic guidelines
- Proximity key entry system with pushbutton start
- · Walk-away door lock
- HandsFreeLink™-bilingual Bluetooth® wireless mobile phone interface^{2,3} with steering-wheel mounted controls
- Display Audio System² with HondaLink™2,3
- HondaLink™ Assist Automatic Emergency Response System^{2,3,4}
- Apple CarPlay™2,3 / Android Auto™2,3
- 225-watt AM/FM/CD audio system with MP3/Windows Media® Audio playback capability and 7 speakers including subwoofer
- USB device connector3 (2)
- 4-wheel Anti-lock Braking System² (ABS) with Brake Assist and Electronic Brake-force Distribution (EBD)
- Tire Pressure Monitoring System⁵ (TPMS) with tire fill assist
- Trailer Stability Assist

RIDGELINE SPORT

ADDS TO OR REPLACES LX FEATURES:

- 18" aluminum-alloy wheels (Shark Grey)
- One-touch power moonroof with tilt feature
- Honda LaneWatch™ blind spot display² • Driver's seat with 10-way power adjustment
- including power lumbar support
- Tri-zone automatic climate control with
- air-filtration system
- Fog lights
- LED daytime running lights
- Mirror-integrated LED turn signal indicators
- Power sliding rear cabin window with defrost
- HomeLink® remote system6
- Illuminated driver's and front passenger's vanity mirrors
- · Black bumper skid garnish

RIDGELINE EX-L

ADDS TO OR REPLACES SPORT FEATURES:

- Heated leather-wrapped steering wheel
- Perforated leather-trimmed seating surfaces
- Heated rear seats (outboard positions only)
- · Front and rear parking sensors
- Passenger's seat with 4-way power adjustment Auto-dimming rearview mirror
- SiriusXM™⁷
- Adjustable driver's seat armrest
- Acoustic windshield

RIDGELINE TOURING

ADDS TO OR REPLACES EX-L FEATURES:

- Truck-Bed Audio System™
- 150W/400W truck-bed power outlet
- Display Audio System² with Honda Satellite-Linked Navigation System™2,8 and bilingual Voice Recognition
- Blind Spot Information (BSI) system (replaces Honda LaneWatch™ blind spot display²)
- Rear Cross Traffic Monitor² system
- · Ventilated front seats • Driver's seat position memory
- Memory-linked power folding side mirrors with reverse gear tilt-down
- Rain-sensing windshield wipers
- Projector-beam LED headlights with auto on/off
- Auto high beam
- Integrated LED bed lights (2) with auto-off timer
- 540-watt AM/FM/CD Premium audio system with MP3/ Windows Media® Audio playback capability and 8 speakers including subwoofer
- HD Radio™9
- USB device connector² (4)
- Adjustable passenger seat armrest
- Chrome door handles
- · Power folding mirrors
- Silver bumper skid garnish
- Blue ambient lighting (footwell, door pocket, cupholders)
- Body-coloured heated power door mirrors with painted black base

RIDGELINE BLACK EDITION

ADDS TO OR REPLACES TOURING FEATURES:

- 18" aluminum-alloy wheels (Black)
- Black chrome front grille bar Black bumper skid garnish
- Black door handles
- Black Edition grille emblem
- Black Edition seat stitching and floor mats • Red ambient lighting (footwell, door pocket, cupholders)

Exterior & Interior Colours

RIDGELINE	LX	SPORT	EX-L	TOURING	BLACK EDITION
Crystal Black Pearl	Black Fabric	Black Fabric	Black Leather	Black Leather	Black Leather with Red Contrast Stitching
White Diamond Pearl	Black Fabric	Black Fabric	Black Leather	Black Leather	
Lunar Silver Metallic		Black Fabric	Black Leather	Black Leather	
Modern Steel Metallic			Grey Leather	Black Leather	
Obsidian Blue Pearl			Grey Leather	Grey Leather	
Forest Mist Metallic				Grey Leather	
Deep Scarlet Pearl				Beige Leather	

- $HS^* = Feature$ is a component of the Honda Sensing $^{\text{TM}}$ suite of safety and driver assist features.
- A cocessory towing kit required. Kits are available at an additional cost as a dealer-installed item. See your Owner's Manual for proper towing operation.

 2. None of the features we describe are intended to replace the driver's responsibility to exercise due care while driving. Drivers should not use handheld devices or operate certain vehicle features. unless it is safe and legal to do so. Some features have technological limitations. For additional feature information, limitations and restrictions, please visit www.honda.ca/disclaimers
- and refer to the vehicle's Owner's Manual. 3. Only compatible with certain devices and operating systems. Cellular data and/or voice charges may apply, including roaming charges and/or other amounts charged by your wireless carrier.
- 4. Operation requires wireless mobile phone to be paired with the vehicle. Operation is dependent upon cellular data and/or voice connection availability and GPS satellite signal reception.
- 5. For optimal tire wear and performance, the pressure should be checked regularly with a tire gauge. Do not rely solely on the monitor syster 6. HomeLink® can be programmed with codes of up to three remote-control devices (e.g., garage-door opener, home security system, etc.).
- 7. Only available in certain areas. Includes a no-charge trial of three months. 8. Map database covers major metropolitan areas in Canada and the 48 contiguous U.S. states
- 9. Coverage varies by market.