


honda.ca

# 2017 Ridgeline



Life isn't about a white picket fence with a two car garage. It's not about watching the seconds tick by until the clock says you're done for the day. It's about discovery. Making the unfamiliar feel familiar. Turning sunsets into sunrises with friends new and old along for the ride. It's about starting an adventure and finding out where you'll end up. It's about the journey and that starts right here.

Overview 01	Honda Sensing™ Technologi
Exterior 03	Safety 17
Seating/Interior Amenities 05	Accessories 19
Black Edition 07	The Power of Dreams 21
Technology 09	Warranty 22
Cargo 11	<b>Specs</b> 23-25
Performance & Efficiency 13	Colours & Trims 26





• FIND A KILLER VIEW

### Country-born, city-driven.

The hard-working 2017 Ridgeline is back, ready to take on practically anything you or the road can throw at it. Sure, we've made it more capable with a longer, wider bed, and upped its performance, but we've also made it way more fun. It's proud to be even nerdier with innovative features like Apple CarPlay™1.2/ Android Auto<sup>™1,2</sup>, an available Truck-Bed Audio System<sup>™</sup> and standard Honda Sensing<sup>™</sup> technologies, designed to make it more aware of the road. If you like your toys to look as good as they work, then the Ridgeline is the truck for you.

 None of the features we describe are intended to replace the driver's responsibility to exercise due care while driving. Drivers should not use handheld devices or operate certain vehicle features unless it is safe and legal to do so. Some features have technological limitations. For additional feature information, limitations and restrictions, please visit www.honda.ca/disclaimers and refer to the vehicle's Owner's Manual.
 Only compatible with certain devices and operating systems. Cellular data and/or voice charges may apply, including roaming charges and/or other amounts charged by your wireless carrier.


FIND YOURSELF

OVERVIEW 01

# Who said real trucks can't have curves?

Just because the Ridgeline has a pretty face doesn't mean it's a stranger to hard work. The UV-stabilized and scratch-resistant bed is engineered to keep your Ridgeline looking fresh every day. It works around the clock to help protect your ride from any ticks, dings or scrapes. No matter where you are, hold down the fort with eight heavy-duty tie-down cleats to help keep everything in its place. When you need to be seen, available projector-beam LED headlights help to make sure your presence is known. On hot days, you'll love opening the one-touch power moonroof with tilt feature. It'll get fresh air circulating and let you soak up some sun. Who would've thought a truck could look this good? Well, we did.


#### Key Feature: Available power-sliding rear cabin window with defroster
















• CONSIDER NEVER LEAVING • SIT IN A GIANT MUSKOKA CHAIR 11 • EAT IN A TRAIN CAR

## Keep your distance outside. And inside.

If you thought the bed was roomy, wait until you're inside the cabin. The Ridgeline sports segment-leading interior spaces, making it one of the largest and most versatile cabins out there. For anything coming along for the ride, the 60/40 lift-up rear seat bends over backwards to help you store the stuff you don't want hauled in the bed. On those cold days to the ski hill or on the job, you and your lucky passengers will forget how you lived without heated front seats or available heated rear seats. For those fickle passengers in the front and back, the available tri-zone automatic climate control helps settle any arguments on the perfect temperature by letting them choose their own. The best part of your A to B won't be arriving. It'll be getting there.









## It's back in black.

7A

No matter where you're going, you'll always look like you're dressed for a night out. The Black Edition Ridgeline may be new, but it's already a classic. Outside, the black chrome grille bar, black door handles and 18" black aluminum-alloy wheels complement its uniformed yet aggressive new look. Inside, Black Edition seat stitching and floor mats add sophistication to the interior. Red ambient lighting in the foot well, door pocket and cup holders give it some flare and personality. The Black Edition Ridgeline isn't just tough. Some would even call it fancy.

Key Features: Black bumper skid garnish | Black Edition grille emblem

**BLACK EDITION** 07

### Grown ups still like to play with toys.

#### 1

#### Available Truck-Bed Audio System™.

You've heard the saying before: Business in the front, party in the back. This couldn't be truer for the available Truck-Bed Audio System™. Whether you're camping, hanging out at a park with friends or catching some rays, nothing beats turning your favourite songs into the soundtrack of your life.

### 2

#### 8" Display Audio System<sup>1</sup> with Apple CarPlay<sup>™1,2</sup>/ Android Auto<sup>™1,2</sup>.

The 8" Display Audio System sits front and centre of your rig. It'll let you play your music loud and proud, use your navigation features and access your settings with a pinch, swipe and tap. Plus, it'll now connect you to more of the world you're leaving behind with Apple CarPlay<sup>™</sup> and Android Auto<sup>™</sup>, which put some of your apps right on your display.

#### 3

### Available 150-watt/400-watt truck-bed power outlet.

The Ridgeline has plenty of power under the hood and plenty of power in the bed. The available truck-bed power outlet can help to keep some of your plug-ins fully juiced, whether it's a power tool, a floodlight or plugging in a flatscreen for an outdoor movie night.

### 5

#### 7" colour TFT centre meter display.

Connect to your truck on a deeper level with the 7" colour TFT centre meter display. Besides displaying your vehicle's speed and tachometer, it also houses important vehicle information, like engine oil life, trip range and warning messages. Plus, you'll see your audio information and turn-by-turn directions when equipped with the available Honda Satellite-Linked Navigation System<sup>™1.3</sup>.

#### . .

#### Available Honda LaneWatch™ blind spot information system!

Get to know the road, better. The available Honda LaneWatch™ blind spot information display is designed to help you see what's in your blind spot. Once you've signaled right, your Display Audio System shows your right blind spot onscreen with a direct feed from a camera mounted under the passenger-side mirror. You'll see nearly four times more of the road than just using your side mirror.

6

#### Available Honda Satellite-Linked Navigation System<sup>™1,3</sup>.

This thing knows maps like the back of its screen. The available Honda Satellite-Linked Navigation System™ with bilingual Voice Recognition is at your beck and call. Aside from turn-by-turn directions, it also guides you with improved graphics, 3D landmark displays, highway signs, speed limit display, arrival time and lane guidance.

 None of the features we describe are intended to replace the driver's responsibility to exercise due care while driving. Drivers should not use handheld devices or operate certain vehicle features unless it is safe and legal to do so. Some features have technological limitations. For additional feature information, limitations and restrictions, please visit www.honda.ca/disclaimers and refer to the vehicle's Owner's Manual.

feature information, limitations and restrictions, please visit www.honda.ca/disclaimers and refer to the vehicle's Owner's Manual. 2. Only compatible with certain devices and operating systems. Cellular data and/or voice charges may apply, including roaming charges and/or other amounts charged by your wireless carrier.

3. Map database covers major metropolitan areas in Canada and the 48 contiguous U.S. states.













• SET UP CAMP AT DAYLIGHT • LOAD UP AT DAYLIGHT

### No job too small, medium or XL.

The Ridgeline has your back, quite literally. It's there to hold on to practically anything you're packing in the back while you hold on to the wheel up front. After you've enjoyed the comforts of the cabin, you'll feel even more comfortable knowing that the lockable In-Bed Trunk™ helps to protect anything you store in it. To make a good thing even better, the bed is now longer and wider (5'4" x 5') with 4'2" of clearance between the wheel wells. Whether it's a kayak, a sheet of drywall or strapping in the ATV, the dual-action tailgate opens up to make storing and securing your gear a snap<sup>1</sup>. Like a good friend, the Ridgeline is always ready to help you move.

Key Feature: Segment-exclusive 4'2" flat bed space







GET IT COVERED IN MUD

CLEAN IT OFF

## Pick up and go.

Whether you're tackling endless DIY projects, hauling the family to the cottage or powering through your 9 to 5, the Ridgeline is right there by your side. The 3.5-litre, Direct Injection i-VTEC<sup>®</sup> V6 engine with 280 hp<sup>1</sup> and 262 lb.-ft of torque<sup>1</sup> gives you enough power to keep you and your passengers in the back of your seats. Teamed up with the Intelligent Variable Torque Management (i-VTM4<sup>™</sup>) AWD system, Ridgeline is designed to deliver the performance you want and responsiveness you need. If you're taking the road less travelled or the weather's uncooperative, the Intelligent Traction Management System lets you choose between Normal, Snow, Mud or Sand modes to help keep you grounded. The Ridgeline is only limited by what you can throw at it.

#### Key Feature: Segment-exclusive torque vectoring AWD



### Senses the unknown, then makes it known.

The Honda Sensing<sup>™</sup> technologies are designed to help make your drive safer. With intuitive technology and design, we've created a way forward that we can all feel good about. Whether you're driving or sitting in the passenger seat, feel confident in the latest in safety innovation from Honda.

### BRAKE



#### **Collision Mitigation Braking System™ (CMBS®).** To help reduce the likelihood or severity of a

frontal impact, the CMBS®1 is engineered to apply

senses you're at risk of a collision. If it still senses

brake pressure if you don't slow down when it

an imminent collision, CMBS® is designed to

The FCW system<sup>1</sup> that is integrated with CMBS<sup>®</sup> is designed to detect the presence of vehicles in front of you and issue alerts if you're approaching with too much speed. If you fail to respond to the alerts, the CMBS<sup>®</sup> is triggered into operation.

Forward Collision Warning (FCW) system.



#### Lane Departure Warning (LDW) system.

The LDW system<sup>1</sup> is designed to monitor vehicle lane position and alert you if your vehicle drifts into a new lane when you haven't signaled.



#### Road Departure Mitigation (RDM) system.

The Road Departure Mitigation system<sup>1</sup> is designed to help steer and even apply the brakes to help keep the vehicle from leaving the road.

ſ	1	1
ι		~

brake firmly.


#### Lane Keeping Assist System (LKAS).

The LKAS<sup>1</sup> is engineered to gently correct your steering if you begin to leave a detected lane without signaling, applying torque progressively to the steering to help guide you back to the centre of the lane.



#### Adaptive Cruise Control (ACC).

The available ACC system<sup>1</sup> is designed to keep a set speed and set following interval behind the vehicle detected ahead of yours.



 None of the features we describe are intended to replace the driver's responsibility to exercise due care while driving. Drivers should not use handheld devices or operate certain vehicle features unless it is safe and legal to do so. Some features have technological limitations. For additional feature information, limitations and restrictions, please visit www.honda.ca/disclaimers and refer to the vehicle's Owner's Manual.

### Solid on safety.

At Honda, we strive to provide a high level of standard safety features to help ensure the safety of occupants, other drivers and even pedestrians. This added peace of mind helps our drivers maintain the confidence to enjoy every road to the fullest.

#### PASSIVE SAFETY





#### Advanced Compatibility Engineering<sup>™</sup> (ACE<sup>™</sup>) body structure

The highly innovative, next generation Advanced Compatibility Engineering<sup>™</sup> (ACE<sup>™</sup>) body structure is engineered to help disperse frontal impact energy to enhance occupant protection, while more effectively controlling it in severe collisions to help prevent intrusion into the passenger cabin.



#### HondaLink<sup>™</sup> Assist Automatic **Emergency Response System**

The HondaLink Assist Automatic Emergency Response System<sup>1,3,4</sup> helps you get the help you need when you need it most. If the airbags deploy, your Display Audio System<sup>1</sup> is engineered to automatically attempt to put you on a call with an operator who will forward your location to first responders if needed. It works with any compatible Bluetooth®-paired phone as long as it has reception, does not require a subscription and gives you added peace of mind while you're on the road.



#### Seat belt safety

The Ridgeline helps prepare you for the unexpected with 3-point height-adjustable front seat belts with automatic tensioning system, and 3-point rear seat belts.



The Ridgeline features childproof rear door locks, as well as rear seat Lower Anchors and Tethers for Children (LATCH), which give you a simple and convenient method to install compatible child safety seats without using the vehicle's seat belt system.



#### Pedestrian safety

Innovative pedestrian safety features include an energy-absorbing hood and front fenders and deformable wiper pivots.



#### Six standard airbags

The cabin of the Ridgeline contains six standard airbags. It features dual-stage, multiple-threshold front airbags, as well as side curtain airbags with rollover sensors, which are designed to deploy the side curtain airbags in the event of a rollover. Plus, it has Smartvent<sup>™</sup> side airbags, which are designed to deploy safely in a manner that mitigates the risk of injury to out-of-position or smaller occupants.



#### Solid frame structure

Like all Honda trucks, the Ridgeline is built with a rigid unit-body frame for added strength, stability and vehicle handling.

 None of the features we describe are intended to replace the driver's responsibility to exercise due care while driving. Drivers should not use
handheld devices or operate certain vehicle features unless it is safe and legal to do so. Some features have technological limitations. For additional feature information, limitations and restrictions, please visit www.honda.ca/disclaimers and refer to the vehicle's Owner's Manual 2. For optimal tire wear and performance, the pressure should be checked regularly with a tire gauge. Do not rely solely on the monitor syste

3. Only compatible with certain devices and operating systems. Cellular data and/or voice charges may apply, including roaming charges





ACTIVE SAFETY



#### Controlled braking

To assist with safe stopping, the 4-wheel Anti-lock Braking System<sup>1</sup> (ABS) is designed to help you maintain control under hard braking conditions, while Electronic Brake-force Distribution (EBD) helps to optimize braking power based on weight distribution inside the vehicle. In addition, Brake Assist is engineered to help improve braking performance by applying brake pressure when a panic stop is detected.



#### Tire Pressure Monitor System (TPMS)

To promote enhanced safety and fuel efficiency, the Tire Pressure Monitoring System<sup>2</sup> continually checks the air pressure in each tire. If pressure drops in any tire, the driver receives a dashboard alert.





When you take your foot off the brake, this feature is engineered to temporarily maintain brake pressure to help prevent your Ridgeline from starting to roll backwards when stopped on an incline.

#### Vehicle Stability Assist (VSA<sup>®</sup>) with Traction Control


Vehicle Stability Assist<sup>1</sup> with Traction Control is designed to sense and help correct oversteer and understeer scenarios to enhance handling and cornering stability, while Traction Control is designed to minimize wheel spin when accelerating on loose or slippery surfaces, helping to inspire greater driver confidence.

#### Hill Start Assist<sup>1</sup>















### Accessories

18" alloy wheel, SBC 18" alloy wheel, machine-painted Ashtray, cup-holder style All-season floor mats (high wall) Bed extender Bed extender (motorcycle) Bike attachment – Trailer hitch mount Bike attachment – Upright roof mount Body side molding Cargo net – Trunk bed Cargo net – In-Bed Trunk™ Door edge film Door edge guards Door sill trim, illuminated (front doors) Door visor

Engine block heater Fender garnish Fog lights Front grille Front metal skid plate Full nosemask Hard tonneau cover Heated steering wheel Hood edge deflector (low profile) Hood edge deflector In-Bed Trunk™ carpet In-Bed Trunk™ divider Lower door garnish, chrome Moonroof visor Paint pen

#### Rear back-up sensor attachment Rear back-up sensors Rear seat cover, 2nd row Rear under seat cargo tray Rear under seat storage system Roof rack box, short Roof rack rails, black Roof rack rails, silver Roof rack, crossbars Roof rack, ski attachment Roof rack, snowboard attachment Running boards, chrome Running boards, die cast Running boards, with light Tailgate tent

Trailer hitch ball 17⁄8" Trailer hitch ball 2" Trailer hitch towing kit Trailer hitch harness Wheel locks

Protection package All-season floor mats (high wall) Rear underseat cargo tray

Utility package – Silver Roof rack rails, silver

Running boards, chrome

Utility package – Black Roof rack rails, black Running boards, chrome

Front grille Fender garnish

Accessories and packages are subject to inventory availability.





Style package

18" alloy wheel, machine-painted Lower door garnish, chrome



















# The Power of Dreams, in all their forms.

At Honda, we're committed to being a leader in innovative thinking. It's part of everything we do, from the design of our vehicles to the way we work. We have a proud tradition of turning ideas into products and initiatives that help move and improve people's lives in every conceivable way. Today, our innovation manifests itself in many forms: our revolutionary Earth Dreams<sup>™</sup> technology; the race-inspired performance of our motorcycles and automobiles; the world's most advanced humanoid robot, ASIMO; HondaJet, the fastest, highest flying and most fuelefficient aircraft in its class; and the first full line of fuel-efficient, low-emission, 4-stroke outboard motors. We continually strive to do things others think can't be done, because true innovation comes from daring to dream.

Beyond dreaming up new products, Honda believes we have a responsibility to help preserve our planet. This belief is why we make significant efforts to help ensure preservation of the environment in virtually all of our company's activities. It's why our head office in Markham, Ontario was designed and built to be LEED<sup>®</sup> (Leadership in Energy and Environmental Design) Gold Certified. It's why our Alliston, Ontario plant is ISO 14001 certified. And it's why Honda, along with our associates and families, has helped plant more than 100,000 trees in Canada over the last 9 years.

As we move forward, we will continue to honour our responsibility and tradition of turning innovative ideas into products that help make our world a better place. That's what we do. That's The Power of Dreams.







**We're Here.** At Honda, assistance and support are always available. The team of trained technicians at your Honda dealership will help keep your vehicle in terrific shape. If you need more information or assistance relating to your warranty, call us at 1-888-9-HONDA-9. For all of the latest Honda information, including product specifications, pricing, photos and more, visit honda.ca. It has everything you need to "design" your Honda and personalize it with items from a list of quality accessories.

**We're Ready to Help.** When you purchase a new Honda, you automatically receive Honda Plus Roadside Assistance. This service is available to you, or any authorized driver, 24 hours a day, 7 days a week, anywhere in Canada or the continental United States. Coverage is for 3 years over an unlimited distance and includes a 24-hour toll-free Honda Plus Roadside Assistance number, mechanical breakdown towing, emergency roadside service and many other helpful features. Ask your dealer for more information.

**Honda Plus Extended Warranty.** Experience added protection with Honda Plus coverage that is behind you for the road ahead. With available coverage options of up to 8 years/200,000 km, you can choose the one that best suits your needs. With a plan this wide-ranging, the only thing that's uncertain is where it will take you.

**Honda Financial Services.** Whether you buy or lease a Honda, Honda Financial Services can assist you with the process. Ask your dealer which lease or purchase plan best suits your needs.

**New Honda Vehicle Warranty.** The Honda warranty protection makes Power Train components a minor concern with the Honda 5-year/100,000-km No Nonsense Warranty. In addition to the Honda 5-year/100,000-km No Nonsense Warranty, you and your new Honda are protected by a Honda 3-year/60,000-km Distributor's Warranty as well as an additional series of warranties for such items as emission controls, body corrosion and more.

**Genuine Honda Accessories** give you the opportunity to fine-tune your new Honda just how you like it. Whether you want to turn up the style, the versatility or the exclusivity, every accessory is designed and built to adhere to the strictest Honda standards. See your dealer for full details.

**Genuine Honda Replacement Parts** are made to the same exacting standards as original Honda components and are guaranteed by the Genuine Honda Parts Warranty. Using Genuine Honda Parts will help to maintain the quality, reliability and performance of your vehicle.

Always use seat belts and appropriate child seats. Children 12 and under are safest when properly restrained in a rear seat. Properly secure all items stored in the cargo area. Always read the vehicle owner's manual for detailed vehicle operation and feature information.

Honda reserves the right to terminate or change any of the services and/or features listed in this brochure at any time, for any reason. Some features require registration. Certain features may transmit to Honda and/or other service providers a vehicle's location, operating conditions or other information that may be tied to the vehicle identification number (VIN) and can be combined to track a vehicle. For Honda's data use and privacy policy, see www.honda.ca/privacy. Specifications, features, illustrations and equipment shown in this brochure are based upon the latest available information at the time of publication. Although descriptions are believed to be correct, accuracy cannot be guaranteed. Honda reserves the right to make changes at any time, without notice or obligation, in colours, specifications, accessories, materials and models. Some vehicles may be shown with optional equipment. Some vehicles shown may be U.S. models. Canadian specifications may vary. For Android Auto<sup>\*\*</sup> data use and privacy policy, see Terms and Privacy Policy for Android Auto<sup>\*\*</sup> approvent Contact Google Inc. at www.apple.com. For Apple CarPlay<sup>\*\*\*</sup> data use and privacy policy, see Terms and Privacy policy for Apple CarPlay<sup>\*\*\*\*</sup> or contact Apple Inc., registered in the U.S. and other countries. Bluetooth is a registered trademark of SIG Inc. Blu-ray is a trademarks of HARMAN International Industries, used by permission. Android Auto is a trademark of HDMI Licensing LLC. Windows Media is a registered trademark of Microsoft Corporation. LEED<sup>\*\*</sup> is a registered trademarks of HDMI Licensing LLC. Windows Media is a registered trademark of Microsoft Corporation. LEED<sup>\*\*</sup> is a registered trademark of HDMI Licensing LLC. Windows Media is a registered trademark of Microsoft Corporation. LEED<sup>\*\*</sup> is a registered trademark of HDMI Licensing LLC. Windows Media is a registered trademark of Microsoft Corporation. LEED<sup>\*\*</sup> is a registered trademark of HDMI Licensel to the Canada Green Building Council for use in Canada. © 2016 Sirius XM Ca

ENGINE	LX	SPORT	EX-L	TOURING	BLACK EDITION
3.5-litre, 24-valve, Direct Injection, SOHC, i-VTEC® V6	•	•	•	•	•
Horsepower @ rpm <sup>1</sup>	280 @ 6000	280 @ 6000	280 @ 6000	280 @ 6000	280 @ 6000
Torque (lbft. @ rpm)1	262 @ 4700	262 @ 4700	262 @ 4700	262 @ 4700	262 @ 4700
Displacement (cc)	3471	3471	3471	3471	3471
Emissions rating	Tier 2 Bin 5	Tier 2 Bin 5	Tier 2 Bin 5	Tier 2 Bin 5	Tier 2 Bin 5
Bore and stroke (mm)	89 x 93	89 x 93	89 x 93	89 x 93	89 x 93
Compression ratio	11.5:1	11.5:1	11.5:1	11.5:1	11.5:1
Active Control Engine Mount (ACM) system	•	•	•	•	•
Eco Assist™ system	•	•	•	•	•
Variable Cylinder Management® (VCM®)	•	•	•	•	•
Recommended fuel	Regular	Regular	Regular	Regular	Regular
DRIVETRAIN	LX	SPORT	EX-L	TOURING	BLACK EDITION
6-speed automatic transmission with Grade Logic Control	•	SPORT	•	-	BLACK EDITION
	·	•	•	•	•
ECON mode button	•	•	•	•	•
Final drive ratio	4.25	4.25	4.25	4.25	4.25
Intelligent Variable Torque Management (i-VTM4™) AWD system	•	•	•	•	•
Intelligent Traction Management System (Snow/Sand/Mud)	•	•	•	•	•
Heavy-duty automatic-transmission cooler	•	٠	٠	•	•
Heavy-duty radiator with dual variable speed fans	•	•	•	•	•
Pre-wired for trailer brake controller	•	•	•	•	•
Towing capacity <sup>2</sup>	Available 2,268 kg	Available 2,268 kg	Available 2,268 kg	Available 2,268 kg	Available 2,268 kg
Notice of first state the second states	(5,000 lbs)	(5,000 lbs)	(5,000 lbs)	(5,000 lbs)	(5,000 lbs)
Wired for 7-pin trailer connection	•	•	•	•	•
BODY/SUSPENSION/CHASSIS	LX	SPORT	EX-L	TOURING	BLACK EDITION
18" aluminum-alloy wheels	•	Shark grey	•	•	Black
All-season tires	P245/60 R18 105H	P245/60 R18 105H	P245/60 R18 105H	P245/60 R18 105H	P245/60 R18 105H
Spare tire	T165/90 R17	T165/90 R17	T165/90 R17	T165/90 R17	T165/90 R17
Agile Handle Assist	•	•	•	•	•
Battery Management System	•	•		•	
Capless fueling system					
MacPherson strut front suspension	•	•			
	•	•	•	•	•
Multi-link independent rear suspension		•	•	•	•
Electric power-assisted rack-and-pinion steering (EPS)					
Stabilizer bars – front/rear (mm)	25/26.5	25/26.5	25/26.5	25/26.5	25/26.5
Steering wheel turns, lock-to-lock	3.04	3.04	3.04	3.04	3.04
Power-assisted, ventilated front disc/solid rear disc brakes	•	•	•	•	•
ACTIVE SAFETY	LX	SPORT	EX-L	TOURING	BLACK EDITION
4-wheel Anti-lock Braking System <sup>3</sup> (ABS)	•	•	•	•	•
Brake Assist	•	•	•	•	•
Electronic Brake-force Distribution (EBD)	•	•	•	•	•
Collision Mitigation Braking System <sup>™3</sup> (CMBS <sup>®</sup> ) (HS*)	•	•	•	•	•
Forward Collision Warning <sup>3</sup> (FCW) system (HS*)	•		•		•
Lane Departure Warning <sup>3</sup> (LDW) system (HS*)	•		•		
Road Departure Mitigation <sup>3</sup> (RDM) system (HS*)		•	•	•	
Hill Start Assist <sup>3</sup>	•	•	•	•	•
	•	•	•		•
LED daytime running lights		•	•	•	•
Daytime running lights	•				
Tire Pressure Monitoring System <sup>4</sup> (TPMS) with tire fill assist	•	•	•	•	•
Trailer Stability Assist					
	•	•	•	•	•
	•	•	•	•	•
	• • res.	•	•	•	•
HS* = Feature is a component of the Honda Sensing™ suite of safety and driver assist featur		• • SPORT		• • TOURING	• • BLACK EDITION
HS* = Feature is a component of the Honda Sensing <sup>™</sup> suite of safety and driver assist featur PASSIVE SAFETY	LX	• • SPORT •	EX-L	• • TOURING •	• • BLACK EDITION •
HS* = Feature is a component of the Honda Sensing <sup>™</sup> suite of safety and driver assist featur PASSIVE SAFETY 3-point rear seat belts		•	EX-L	•	• BLACK EDITION
HS* = Feature is a component of the Honda Sensing <sup>™</sup> suite of safety and driver assist featur <b>PASSIVE SAFETY</b> 3-point rear seat belts Front 3-point seat belts with automatic tensioning system	LX •	•	EX=L •	•	•
HS* = Feature is a component of the Honda Sensing <sup>™</sup> suite of safety and driver assist featur <b>PASSIVE SAFETY</b> 3-point rear seat belts Front 3-point seat belts with automatic tensioning system Childproof rear door locks	LX	• •	EX=L • •	•	• BLACK EDITION • •
HS* = Feature is a component of the Honda Sensing <sup>™</sup> suite of safety and driver assist featur PASSIVE SAFETY 3-point rear seat belts Front 3-point seat belts with automatic tensioning system Childproof rear door locks Dual-stage, multiple-threshold front airbags (SRS)	LX • • •	• • •	EX=L • • •	• • •	•
HS* = Feature is a component of the Honda Sensing <sup>™</sup> suite of safety and driver assist featur PASSIVE SAFETY 3-point rear seat belts Front 3-point seat belts with automatic tensioning system Childproof rear door locks Dual-stage, multiple-threshold front airbags (SRS) HondaLink <sup>™</sup> Assist Automatic Emergency Response System <sup>3.6.6</sup>	LX •	• •	EX-L • • •	• • • •	•
HS* = Feature is a component of the Honda Sensing <sup>™</sup> suite of safety and driver assist feature <b>PASSIVE SAFETY</b> 3-point rear seat belts Front 3-point seat belts with automatic tensioning system Childproof rear door locks Dual-stage, multiple-threshold front airbags (SRS) HondaLink <sup>™</sup> Assist Automatic Emergency Response System <sup>3.5.6</sup> Lower Anchors and Tethers for Children (LATCH)	LX • • • •	• • • •	EX-L • • • •	• • • •	•
HS* = Feature is a component of the Honda Sensing <sup>™</sup> suite of safety and driver assist feature <b>PASSIVE SAFETY</b> 3-point rear seat belts Front 3-point seat belts with automatic tensioning system Childproof rear door locks Dual-stage, multiple-threshold front airbags (SRS) HondaLink <sup>™</sup> Assist Automatic Emergency Response System <sup>3,5,6</sup> Lower Anchors and Tethers for Children (LATCH) Next-Generation Advanced Compatibility Engineering <sup>™</sup> (ACE <sup>™</sup> ) body structure	LX • • • •	• • •	EX-L • • •	• • • •	•
HS* = Feature is a component of the Honda Sensing <sup>™</sup> suite of safety and driver assist feature PASSIVE SAFETY 3-point rear seat belts Front 3-point seat belts with automatic tensioning system Childproof rear door locks Dual-stage, multiple-threshold front airbags (SRS) HondaLink <sup>™</sup> Assist Automatic Emergency Response System <sup>3.5.6</sup> Lower Anchors and Tethers for Children (LATCH) Next-Generation Advanced Compatibility Engineering <sup>™</sup> (ACE <sup>™</sup> ) body structure Smartvent <sup>™</sup> side airbags	LX • • • •	• • • •	EX-L • • • •	• • • •	•
HS* = Feature is a component of the Honda Sensing <sup>™</sup> suite of safety and driver assist feature PASSIVE SAFETY 3-point rear seat belts Front 3-point seat belts with automatic tensioning system Childproof rear door locks Dual-stage, multiple-threshold front airbags (SRS) HondaLink <sup>™</sup> Assist Automatic Emergency Response System <sup>3.5.6</sup> Lower Anchors and Tethers for Children (LATCH) Next-Generation Advanced Compatibility Engineering <sup>™</sup> (ACE <sup>™</sup> ) body structure Smartvent <sup>™</sup> side airbags	LX • • • •	• • • •	EX-L • • • •	• • • •	•
HS* = Feature is a component of the Honda Sensing™ suite of safety and driver assist feature PASSIVE SAFETY 3-point rear seat belts Front 3-point seat belts with automatic tensioning system Childproof rear door locks Dual-stage, multiple-threshold front airbags (SRS) HondaLink™ Assist Automatic Emergency Response System <sup>3.5.6</sup> Lower Anchors and Tethers for Children (LATCH) Next-Generation Advanced Compatibility Engineering™ (ACE™) body structure Smartvent™ side airbags Side curtain airbags with rollover sensor system	LX • • • • • • • • • • •	• • • • • •	EX-L • • • • • • • • •	• • • • • • • •	• • • • • • •
HS* = Feature is a component of the Honda Sensing™ suite of safety and driver assist feature PASSIVE SAFETY 3-point rear seat belts Front 3-point seat belts with automatic tensioning system Childproof rear door locks Dual-stage, multiple-threshold front airbags (SRS) HondaLink™ Assist Automatic Emergency Response System <sup>3.5.6</sup> Lower Anchors and Tethers for Children (LATCH) Next-Generation Advanced Compatibility Engineering™ (ACE™) body structure Smartvent™ side airbags Side curtain airbags with rollover sensor system DRIVER ASSIST TECHNOLOGY	LX	• • • • • • • • • • • • • • • • • • •	EX-L • • • • • • • • • • • • • • • • • • •	• • • • • • • • • • • • • • • • • • •	•
HS* = Feature is a component of the Honda Sensing™ suite of safety and driver assist feature PASSIVE SAFETY 3-point rear seat belts Front 3-point seat belts with automatic tensioning system Childproof rear door locks Dual-stage, multiple-threshold front airbags (SRS) HondaLink™ Assist Automatic Emergency Response System <sup>3.5.6</sup> Lower Anchors and Tethers for Children (LATCH) Next-Generation Advanced Compatibility Engineering™ (ACE™) body structure Smartvent™ side airbags Side curtain airbags with rollover sensor system DRIVER ASSIST TECHNOLOGY Adaptive Cruise Control <sup>3</sup> (ACC) (HS*)	LX • • • • • • • • • • •	• • • • • •	EX-L • • • • • • • • •	• • • • • • • •	• • • • • • •
HS* = Feature is a component of the Honda Sensing™ suite of safety and driver assist featur PASSIVE SAFETY 3-point rear seat belts Front 3-point seat belts with automatic tensioning system Childproof rear door locks Dual-stage, multiple-threshold front airbags (SRS) HondaLink™ Assist Automatic Emergency Response System <sup>3,5,6</sup> Lower Anchors and Tethers for Children (LATCH) Next-Generation Advanced Compatibility Engineering™ (ACE™) body structure Smartvent™ side airbags Side curtain airbags with rollover sensor system DRIVER ASSIST TECHNOLOGY Adaptive Cruise Control <sup>3</sup> (ACC) (HS*) Lane Keeping Assist System <sup>3</sup> (LKAS) (HS*)	LX	• • • • • • • • • • • • • • • • • • •	EX-L • • • • • • • • • • • • • • • • • • •	• • • • • • • • • • • • • • • • • • •	• • • • • • • • • • • • • • • • • • •
PASSIVE SAFETY         3-point rear seat belts         Front 3-point seat belts with automatic tensioning system         Childproof rear door locks         Dual-stage, multiple-threshold front airbags (SRS)         HondaLink™ Assist Automatic Emergency Response System <sup>3.5.6</sup> Lower Anchors and Tethers for Children (LATCH)         Next-Generation Advanced Compatibility Engineering™ (ACE™) body structure         Smartvent™ side airbags         Side curtain airbags with rollover sensor system         DRIVER ASSIST TECHNOLOGY         Adaptive Cruise Control <sup>3</sup> (ACC) (HS*)         Lane Keeping Assist System <sup>3</sup> (LKAS) (HS*)         Auto high beam	LX	• • • • • • • • • • • • • • • • • • •	EX-L • • • • • • • • • • • • • • • • • • •	• • • • • • • • • • • • • • • • • • •	• • • • • • • •
HS* = Feature is a component of the Honda Sensing™ suite of safety and driver assist featur PASSIVE SAFETY 3-point rear seat belts Front 3-point seat belts with automatic tensioning system Childproof rear door locks Dual-stage, multiple-threshold front airbags (SRS) HondaLink™ Assist Automatic Emergency Response System <sup>3.5.6</sup> Lower Anchors and Tethers for Children (LATCH) Next-Generation Advanced Compatibility Engineering™ (ACE™) body structure Smartvent™ side airbags Side curtain airbags with rollover sensor system DRIVER ASSIST TECHNOLOGY Adaptive Cruise Control <sup>3</sup> (ACC) (HS*) Lane Keeping Assist System <sup>3</sup> (LKAS) (HS*) Auto high beam Blind Spot Information (BSI) system <sup>3</sup>	LX	• • • • • • • • • • • • •	EX-L • • • • • • • • • • • • • •	• • • • • • • • • • • • • • • • • • •	• • • • • • • • • • • • • • • • • • •
HS* = Feature is a component of the Honda Sensing™ suite of safety and driver assist featur PASSIVE SAFETY 3-point rear seat belts Front 3-point seat belts with automatic tensioning system Childproof rear door locks Dual-stage, multiple-threshold front airbags (SRS) HondaLink™ Assist Automatic Emergency Response System <sup>3.5.6</sup> Lower Anchors and Tethers for Children (LATCH) Next-Generation Advanced Compatibility Engineering™ (ACE™) body structure Smartvent™ side airbags Side curtain airbags with rollover sensor system DRIVER ASSIST TECHNOLOGY Adaptive Cruise Control <sup>3</sup> (ACC) (HS*) Lane Keeping Assist System <sup>3</sup> (LKAS) (HS*) Auto high beam	LX	• • • • • • • • • • • • • • • • • • •	EX-L • • • • • • • • • • • • • • • • • • •	• • • • • • • • • • • • • • • • • • •	• • • • • • • • • • • • • • • • • • •

EXTERIOR	LX	SPORT	EX-L	TOURING	BLACK EDITION
Body-coloured door handles	•	•	*	Chrome	Black
Body-coloured heated power door mirrors	•	With painted black base	•	With painted	With painted black base
Bumper skid garnish		Black		black base Silver	Black
Dual-action tailgate	•	BIACK	•	Silver	BIDUK
Fog lights		•	•	•	•
Front and rear splash guards	•	•	•	•	•
Front grille bar	Chrome	Chrome	Chrome	Chrome	Black chrome
Front wiper de-icer	•	•	•	•	•
Heavy-duty tie-down cleats (8)	•	•	•	•	•
In-Bed Trunk™	•	•	•	•	•
Integrated bed lights (2) with auto-off timer	•	•	•	LED	LED
LED taillights	•	•	•	•	•
Memory-linked side mirrors with reverse gear tilt-down				•	•
Mirror-integrated LED turn signal indicators		•	•	•	•
Projector-beam halogen headlights	With auto-on/off	With auto-on/off	With auto-on/off		
Projector-beam LED headlights				With auto-on/off	With auto-on/off
One-touch power moonroof with tilt feature		•	•	•	•
Power folding mirrors		•	•	•	•
Power sliding rear cabin window Rain-sensing windshield wipers		•	•	•	•
Rear window defroster	•	•	•		•
Rear privacy-tinted glass		•	•	•	
Variable intermittent windshield wipers	•	•	•	•	•
		00007		TOUDING	
COMFORT & CONVENIENCE	LX	SPORT	EX-L	TOURING	BLACK EDITION
12-volt power outlets (2)	•	•	•	•	•
150W/400W truck-bed power outlet				•	•
7" colour TFT centre meter display with Driver Information Interface Acoustic windshield	•	٠	•	•	•
Active Noise Cancellation (ANC)		•	•	•	•
Ambient lighting (footwell, door pocket, cupholders)	•	•	•	Blue	Red
Auto-dimming rearview mirror			•	·	•
Front and rear parking sensors			•	•	•
Compass				Navi-based	Navi-based
Conversation mirror with sunglasses holder	•	•	•	•	•
Display Audio System³ with Honda Satellite-Linked Navigation System <sup>™3,8</sup>				•	•
and bilingual Voice Recognition					
Door-pocket storage bins	•	•	•	•	•
Driver's and front passenger's seatback pockets		•	•	•	•
Driver's and front passenger's vanity mirrors	٠	Illuminated	Illuminated	Illuminated	Illuminated
Exterior temperature indicator	O a via at	•	•	•	• Disals Eslition
Floor mats HandsFreeLink™-bilingual Bluetooth® wireless mobile phone interface <sup>3,5</sup>	Carpet	Carpet	Carpet	Carpet	Black Edition
with steering-wheel mounted controls	-	-		-	•
HomeLink <sup>®</sup> remote system <sup>7</sup>		•	•	•	•
Immobilizer theft-deterrent system	•	•	•	•	•
Maintenance Minder™ system	•	•	•	•	•
Multi-angle rearview camera <sup>3</sup> with dynamic guidelines	•	•	•	•	•
One-touch turn signals	•	•	•	•	•
Power windows with auto-up/down driver and passenger window	•	•	•	•	•
Proximity key entry system with pushbutton start	•	•	•	•	•
Rear-seat centre armrest	•	•	•	•	•
Rear air vents	•	•	•	•	•
Remote engine starter	•	•	•	•	•
Security system Steering wheel-mounted controls (cruise control, audio, telephone,	•	•	•	•	
multi-information display)					
Tilt and telescoping steering column	•	•	•	•	•
Tri-zone automatic climate control with air-filtration system		•	•	•	•
Walk-away door lock	•	•	•	•	•
SEATING & TRIM	LX	SPORT	EX-L	TOURING	BLACK EDITION
60/40 lift-up rear seat with underseat storage	•	•	•	•	•
Driver's seat armrest	•	•	Adjustable	Adjustable	Adjustable
Passenger seat armrest	•	•	•	Adjustable	Adjustable
Driver's seat with 6-way manual adjustment	•				
Driver's seat with 10-way power adjustment including power lumbar support		•	•	•	•
Driver's seat position memory				•	•
Heated front seats	٠	٠	•	•	٠
Heated rear seats (outboard positions only)			•	•	•
Heated leather-wrapped steering wheel			•	٠	•
Leather-trimmed seating surfaces			Perforated	Perforated	Perforated
Passenger's seat with 4-way manual adjustment	•	•			
Passenger's seat with 4-way power adjustment			•	•	•
Seating capacity	5	5	5	5	5
Ventilated front seats				٠	•

EXCLUSION         EX         SPORT         SPORT<			0000T		TOURING	
capability and 7 speakers including subworder	ENTERTAINMENT	LX	SPORT	EX-L	TOURING	BLACK EDITION
S40-watt Av/LMVCD Premum audio system with MP3/Window Media* Audio phyback capability and 8 spaces mit MP3/Window Media* Audio phyback capability and 8 spaces mit and autors. <ul> <li>Apple Carlby-<sup>M21</sup> / Android Autors.</li> <li>Bibletotti Streaming Audot<sup>21</sup></li> <li>Control Streaming Audot<sup>23</sup></li> <li>Control Streaming Audot<sup>24</sup></li> <li>Streaming Audot<sup>24</sup></li></ul>		•	•	•		
Kpric Carlsgame <sup>1</sup> / Android Autom <sup>23</sup> .         .	540-watt AM/FM/CD Premium audio system with MP3/Windows Media® Audio				•	•
Dapplay Audio System**         Including Maxigation**         Including Maxigation**           Truck-8d Audio System*         •         •         •         •           Buildooff * Stream*         •         •         •         •         •           Buildooff * Stream*         •         •         •         •         •         •           USB device connector*         2         2         2         4         4         4           Strips Free compatibility*         •						
Truck-Bal Audio System"       •       •       •         Bluetooth" Streaming Audio <sup>15</sup> •       •       •         Bluetooth" Streaming Audio <sup>15</sup> •       •       •         BOR Adore Connector"       2       2       2       4       4         SNS text message <sup>14</sup> / E-mail function <sup>34</sup> •       •       •       •       •         SMS text message <sup>14</sup> / E-mail function <sup>34</sup> •       •	Apple CarPlay <sup>™3,5</sup> / Android Auto <sup>™3,5</sup>	•	•	•	•	•
Bluetooth Streaming Audobas         •         •         •         •           MP3/auxillary input jack         •         •         •         •           MP3/auxillary input jack         •         •         •         •           USB divice connectof*         2         2         2         4         4           USB divice connectof*         2         2         2         4         4           USB divice connectof*         0         •         •         •         •           SNE text message*/ E-mail function*a         •         •         •         •         •           Speed-sensitive volume Control (SVC)         •         <	Display Audio System³ with HondaLink™ <sup>3,5</sup>	•	•	•	Including Navigation <sup>3.</sup>	<sup>3</sup> Including Navigation <sup>3,8</sup>
MP3/auxiliary input jack       •       •       •       •         HD Radio***       •       •       •       •         USB device connector <sup>6</sup> 2       2       2       4       4         Sin Eyes Free compatibility <sup>16</sup> •       •       •       •       •         Sine serve serve function <sup>16</sup> •       •       •       •       •       •         Sine serve serve function <sup>16</sup> •       •	Truck-Bed Audio System™				•	•
HD Radio**       ·       ·         USB device connector*       2       2       4       4         USB device connector*       ·       ·       ·       ·         SNE set message*/ / E-mail function**       ·       ·       ·       ·         Speed-sensitive Volume Control (SVC)       ·       ·       ·       ·       ·         Speed-sensitive Volume Control (SVC)       ·       ·       ·       ·       ·       ·         Systext message*/ / E-mail function**       ·	Bluetooth® Streaming Audio <sup>3,5</sup>	•	•	•	•	•
USB device connector <sup>4</sup> 2         2         2         4         4           Sin Eyes Free compatibility <sup>3,5</sup> •         •	MP3/auxiliary input jack	•	•	•	•	٠
Sin Eyes Free compatibility <sup>35</sup> •       •       •       •         SNS text message <sup>16</sup> / E-mail function <sup>13,1</sup> •       •       •       •         SNS text message <sup>16</sup> / E-mail function <sup>13,1</sup> •       •       •       •         Speed sensitive Volume Control (SVC)       •       •       •       •         SiriusXM <sup>100</sup> •       •       •       •       •         VI-Fit tethering <sup>10</sup> •       •       •       •       •         EVEL ECONOM <sup>17</sup> (L/DO KN)       K       SPORT       EX-L       TOURING       BLACK EDITION         LVTM4 <sup>17</sup> AWD (City/Hwy/Combined)       12.8/9.5/11.3 <td< td=""><td>HD Radio™<sup>9</sup></td><td></td><td></td><td></td><td>•</td><td>•</td></td<>	HD Radio™ <sup>9</sup>				•	•
SNS text message <sup>35</sup> / E-mail function <sup>35</sup> •       •       •       •         Speed-sensitive Volume Control (SVC)       •       •       •       •         Wi-Fi tethering <sup>4</sup> •       •       •       •       •         FUEL CONDMY <sup>41</sup> (// 00 KN)       X       SPORT       EXL       TOURING       BLACK EDITION         I-VTM4"* AWD (City/Hwy/Combined)       12.8/9.5/11.3       12.8/9.5/11.	USB device connector⁵	2	2	2	4	4
Speed-sensitive Volume Control (SVC)       ·       ·       ·       ·         SiriusXM <sup>M20</sup> ·       ·       ·       ·       ·         W-FI tebring <sup>6</sup> ·       ·       ·       ·       ·       ·         FUEL ECONDXY <sup>4</sup> (L/100 KM)       LX       SPORT       EX-L       TOURING       BLACK EDITION         I-VTH4/** AWD (City/Hwy/Combined)       12.8/9.5/11.3       12.8/9.5		•	•	•	•	•
SiriuzXM™ <sup>0</sup> SPORT         EV         Overside           FUE ECONOMY <sup>0</sup> (L/100 KM)         LX         SPORT         EV         TOURING         BLACK EDITION           FUE ECONOMY <sup>0</sup> (L/100 KM)         12.8/9.5/11.3         12.8/9.	SMS text message <sup>3,5</sup> / E-mail function <sup>3,5</sup>	•	•	•	•	٠
Wi-Fi tethering <sup>b</sup> ·         ·         ·         ·         ·           FUEL ECONOMY <sup>III</sup> (L/100 KM)         LX         SPORT         EX:L         TOURING         BLACK EDITION           I-VTMA" AVD (City/Hwy/Combined)         12.8/9.5/11.3	Speed-sensitive Volume Control (SVC)	•	•	•	•	•
FUEL ECONMY" (L/100 KM)         LX         SPORT         EX-L         TOURING         BLACK EDITION           1-VTM4" AWD (City/Hwy/Combined)         12.8/9.5/11.3	SiriusXM™ <sup>10</sup>			•	•	•
I-VTM4** AWD (City/Hwy/Combined)         12.8/9.5/11.3         12.8/1.5/2         12.8/1         12.8/1         12.8/1         12.8/1	Wi-Fi tethering <sup>5</sup>	•	•	•	•	•
LX         SPORT         EX-L         TOURING         BACK EDTION           Approach/departure angle (degrees)         20.1/22.1         20.1/22.1         20.1/22.1         20.1/22.1         20.1/22.1         20.1/22.1           Cargo bed length (mm)         1625         1625         1625         1625         1625           Cargo bed width between wheel wells (mm)         1270         1270         1270         1270           Cargo bed depth (mm)         425         425         425         425         425           Curb weight (kg)         2015         2034         2038         2054         2056           Fuel tank capacity (L)         73.8         173.8         1003/986         1003/986         1003/986         1003/986         1003/986         1003/986         1003/986         1	FUEL ECONOMY <sup>11</sup> (L/100 KM)	LX	SPORT	EX-L	TOURING	BLACK EDITION
Approach/departure angle (degrees)201/22.1201/22.1201/22.120.1/22.120.1/22.1Cargo bed length (mm)16251625162516251625Cargo bed width between wheel wells (mm)1270127012701270Cargo bed depth (mm)425425425425425Curb weight (kg)20152034203820542054Fuel tank capacity (L)73.873.873.873.873.8Ground clearance (mm)200200200200200Headroom - front/rear (mm)1019/9861003/9861003/9861003/9861003/986Height (mm)179817981798179817981798Hip room - front/rear (mm)103/9321039/9321039/9321039/9321039/9321039/932Legroom - front/rear (mm)103/936103/9365335533553355335Payload capacity (kg)713694690674674Passengr volume (L)31063084308430843084Shoulder room - front/rear (mm)1575/15621575/15621575/15621575/15621575/1562Track - front/rear (mm)1678/16771678/16771678/16771678/16771678/1677Vasher tank capacity (L)6.06.06.06.06.06.0Washer tank capacity (L)6.06.06.06.06.06.0Washer tank capacity (L)6.06.06.0	i-VTM4™ AWD (City/Hwy/Combined)	12.8/9.5/11.3	12.8/9.5/11.3	12.8/9.5/11.3	12.8/9.5/11.3	12.8/9.5/11.3
Cargo bed length (mm)         1625         1625         1625         1625         1625         1625           Cargo bed width between wheel wells (mm)         1270         1270         1270         1270         1270           Cargo bed depth (mm)         425	DIMENSIONS	LX	SPORT	EX-L	TOURING	BLACK EDITION
Cargo bed width between wheel wells (mm)         1270 <th1271< th="">         1270         1270<td>Approach/departure angle (degrees)</td><td>20.1/22.1</td><td>20.1/22.1</td><td>20.1/22.1</td><td>20.1/22.1</td><td>20.1/22.1</td></th1271<>	Approach/departure angle (degrees)	20.1/22.1	20.1/22.1	20.1/22.1	20.1/22.1	20.1/22.1
Cargo bed depth (mm)425425425425425425425Curb weight (kg)20152034203820542054Fuel tank capacity (L)73.873.873.873.873.873.8Gross vehicle weight rating (kg)273027302730273027302730Ground clearance (mm)200200200200200200Headroom - front/rear (mm)1019/9861003/9861003/9861003/9861003/986Height (mm)17981798179817981798Hip room - front/rear (mm)1501/14381501/14381501/14381501/1438In-Bed Trunk" capacity (L)207207207207Legroom - front/rear (mm)1039/9321039/9321039/9321039/932Length (mm)53355335533553355335Payload capacity (kg)713694690674674Passenger volume (L)31063084308430843084Shoulder room - front/rear (mm)1575/15621575/15621575/15621575/1562Track - front/rear (mm)1575/15621575/15621575/15621575/15621575/1562Track - front/rear (mm)6.776.776.776.776.77Washer tank capacity (L)6.06.06.06.06.0Washer tank capacity (L)6.06.06.06.06.0Washer tank capacity (L)6.06.0 <td>Cargo bed length (mm)</td> <td>1625</td> <td></td> <td>1625</td> <td>1625</td> <td>1625</td>	Cargo bed length (mm)	1625		1625	1625	1625
Curb weight (kg)20152034203820542054Fuel tank capacity (L)73.873.873.873.873.873.873.8Gross vehicle weight rating (kg)273027302730273027302730Ground clearance (mm)200200200200200200Headroom - front/rear (mm)1019/9861003/9861003/9861003/9861003/986Height (mm)179817981798179817981798Hip room - front/rear (mm)1501/14381501/14381501/14381501/14381501/1438In-Bed Trunk‴ capacity (L)207207207207207Legroom - front/rear (mm)1039/9321039/9321039/9321039/9321039/9321039/932Length (mm)5335533553355335533553355335Payload capacity (kg)713694690674674Passenger volume (L)310630843084308430843084Shoulder room - front/rear (mm)1578/16771678/16771678/16771678/1677Track - front/rear (mm)1578/16771678/16771678/16771678/16771678/1677Washer tank capacity (L)6.06.06.06.06.06.0Weelbase (mm)3180318031803180318031803180	Cargo bed width between wheel wells (mm)	1270	1270	1270	1270	1270
Fuel tank capacity (L)73.873.873.873.873.873.873.873.8Gross vehicle weight rating (kg)273027302730273027302730Ground clearance (mm)200200200200200200Headroom - front/rear (mm)1019/9861003/9861003/9861003/9861003/986Height (mm)179817981798179817981798Hip room - front/rear (mm)1501/14381501/14381501/14381501/14381501/1438In-Bed Trunk** capacity (L)207207207207207Legroom - front/rear (mm)1039/9321039/9321039/9321039/9321039/932Length (mm)53355335533553355335Payload capacity (kg)713694690674674Passenger volume (L)31063084308430843084Shoulder room - front/rear (mm)1575/15621575/15621575/15621575/1562Track - front/rear (mm)1678/16771678/16771678/16771678/1677Turning radius (m)6.776.776.776.776.77Washer tank capacity (L)6.06.06.06.06.0Weelbase (mm)318031803180318031803180	Cargo bed depth (mm)	425	425	425	425	425
Gross vehicle weight rating (kg)2730273027302730Ground clearance (mm)200200200200200Headroom - front/rear (mm)1019/9861003/9861003/9861003/9861003/986Height (mm)179817981798179817981798Hip room - front/rear (mm)1501/14381501/14381501/14381501/14381501/14381501/1438In-Bed Trunk™ capacity (L)207207207207207207Legroom - front/rear (mm)1039/9321039/9321039/9321039/9321039/9321039/932Length (mm)533553355335533553355335Payload capacity (kg)713694690674674Passenger volume (L)31063084308430843084Shoulder room - front/rear (mm)1575/15621575/15621575/15621575/1562Track - font/rear (mm)1678/16771678/16771678/16771678/1677Turning radius (m)6.776.776.776.776.77Washer tank capacity (L)6.06.06.06.06.06.0Wheelbase (mm)3180318031803180318031803180	Curb weight (kg)	2015	2034	2038	2054	2054
Ground clearance (mm)         200         200         200         200         200           Headroom - front/rear (mm)         1019/986         1003/986         1003/986         1003/986         1003/986           Height (mm)         1798         1798         1798         1798         1798         1798           Hip room - front/rear (mm)         1501/1438         1501/1438         1501/1438         1501/1438         1501/1438         1501/1438           In-Bed Trunk™ capacity (L)         207	Fuel tank capacity (L)	73.8	73.8	73.8	73.8	73.8
Headroom - front/rear (mm)1019/9861003/9861003/9861003/9861003/986Height (mm)179817981798179817981798Hip room - front/rear (mm)1501/14381501/14381501/14381501/14381501/1438In-Bed Trunk™ capacity (L)207207207207207Legroom - front/rear (mm)1039/9321039/9321039/9321039/9321039/932Length (mm)53355335533553355335Payload capacity (kg)713694690674674Passenger volume (L)31063084308430843084Shoulder room - front/rear (mm)1575/15621575/15621575/15621575/1562Track - front/rear (mm)1678/16771678/16771678/16771678/1677Turning radius (m)6.776.776.776.776.77Washer tank capacity (L)6.06.06.06.06.0Wheelbase (mm)318031803180318031803180	Gross vehicle weight rating (kg)	2730	2730	2730	2730	2730
Height (mm)179817981798179817981798Hip room - front/rear (mm)1501/14381501/14381501/14381501/14381501/1438In-Bed Trunk™ capacity (L)207207207207207Legroom - front/rear (mm)1039/9321039/9321039/9321039/9321039/932Length (mm)53355335533553355335Payload capacity (kg)713694690674674Passenger volume (L)31063084308430843084Shoulder room - front/rear (mm)1575/15621575/15621575/15621575/1562Track - front/rear (mm)1678/16771678/16771678/16771678/1677Turning radius (m)6.776.776.776.776.77Washer tank capacity (L)6.06.06.06.06.0Wheelbase (mm)318031803180318031803180	Ground clearance (mm)	200	200	200	200	200
Hip room - front/rear (mm)1501/14381501/14381501/14381501/14381501/1438In-Bed Trunk™ capacity (L)207207207207207Legroom - front/rear (mm)1039/9321039/9321039/9321039/9321039/932Length (mm)53355335533553355335Payload capacity (kg)713694690674674Passenger volume (L)310630843084308430843084Shoulder room - front/rear (mm)1575/15621575/15621575/15621575/15621575/1562Track - front/rear (mm)1678/16771678/16771678/16771678/16771678/1677Turning radius (m)6.76.776.776.776.776.77Washer tank capacity (L)6.06.06.06.06.06.0Wheelbase (mm)3180318031803180318031803180	Headroom – front/rear (mm)	1019/986	1003/986	1003/986	1003/986	1003/986
In-Bed Trunk™ capacity (L)         207         207         207         207           Legroom - front/rear (mm)         1039/932         1039/932         1039/932         1039/932         1039/932           Length (mm)         5335         5335         5335         5335         5335         5335           Payload capacity (kg)         713         694         690         674         674           Passenger volume (L)         3106         3084         3084         3084         3084           Shoulder room - front/rear (mm)         1575/1562         1575/1562         1575/1562         1575/1562         1575/1562           Track - front/rear (mm)         1678/1677         1678/1677         1678/1677         1678/1677           Vasher tank capacity (L)         6.0         6.0         6.0         6.0         6.0           Weelbase (mm)         3180         3180         3180         3180         3180         3180	Height (mm)	1798	1798	1798	1798	1798
Legroom - front/rear (mm)1039/9321039/9321039/9321039/932Length (mm)5335533553355335Payload capacity (kg)713694690674674Passenger volume (L)31063084308430843084Shoulder room - front/rear (mm)1575/15621575/15621575/15621575/15621575/1562Track - front/rear (mm)1678/16771678/16771678/16771678/1677Turning radius (m)6.776.776.776.776.77Washer tank capacity (L)6.06.06.06.06.0Weelbase (mm)318031803180318031803180	Hip room – front/rear (mm)	1501/1438	1501/1438	1501/1438	1501/1438	1501/1438
Length (mm)533553355335533553355335Payload capacity (kg)713694690674674Passenger volume (L)310630843084308430843084Shoulder room - front/rear (mm)1575/15621575/15621575/15621575/15621575/1562Track - front/rear (mm)1678/16771678/16771678/16771678/16771678/1677Turning radius (m)6.776.776.776.776.77Washer tank capacity (L)6.06.06.06.06.0Wheelbase (mm)318031803180318031803180	In-Bed Trunk™ capacity (L)	207	207	207	207	207
Payload capacity (kg)         713         694         690         674         674           Passenger volume (L)         3106         3084	Legroom – front/rear (mm)	1039/932	1039/932	1039/932	1039/932	1039/932
Passenger volume (L)         3106         3084<	Length (mm)	5335	5335	5335	5335	5335
Shoulder room - front/rear (mm)         1575/1562         157	Payload capacity (kg)	713	694	690	674	674
Track - front/rear (mm)         1678/1677         1678/1677         1678/1677         1678/1677         1678/1677           Turning radius (m)         6.77	Passenger volume (L)	3106	3084	3084	3084	3084
Turning radius (m)         6.77         6.77         6.77         6.77         6.77         6.77           Washer tank capacity (L)         6.0         6.0         6.0         6.0         6.0         6.0         6.0         100	Shoulder room – front/rear (mm)	1575/1562	1575/1562	1575/1562	1575/1562	1575/1562
Washer tank capacity (L)         6.0         6.0         6.0         6.0         6.0           Wheelbase (mm)         3180         3180         3180         3180         3180         3180         3180	Track – front/rear (mm)	1678/1677	1678/1677	1678/1677	1678/1677	1678/1677
Wheelbase (mm)         3180         3180         3180         3180         3180         3180	Turning radius (m)	6.77	6.77	6.77	6.77	6.77
	Washer tank capacity (L)	6.0	6.0	6.0	6.0	6.0
Width - including mirrors/mirrors folded (mm)         2279/2116         2279/2116         2279/2116         2279/2116	Wheelbase (mm)	3180	3180	3180	3180	3180
	Width – including mirrors/mirrors folded (mm)	2279/2116	2279/2116	2279/2116	2279/2116	2279/2116

Horsepower and torque calculations reflect SAE net, Rev. 08/04, SAE J1349 procedures.
 Accessory towing kit required. Kits are available at an additional cost as a dealer-installed item. See your Owner's Manual for proper towing operation.
 None of the features we describe are intended to replace the driver's responsibility to exercise due care while driving. Drivers should not use handheld devices or operate certain vehicle features unless it is safe and legal to do so. Some features have technological limitations. For additional feature information, limitations and restrictions, please visit www.honda.ca/disclaimers and refer to the vehicle's Owner's Manual.
 For optimal tire wear and performance, the pressure should be checked regularly with a tire gauge. Do not rely solely on the monitor system.
 Only compatible with certain devices and operating systems. Cellular data and/or voice charges may apply, including roaming charges and/or other amounts charged by your wireless carrier.
 Doperation requires wireless mobile phone to be paired with the vehicle. Operation is dependent upon cellular data and/or voice connection availability and GPS satellite signal reception.
 Home Link<sup>®</sup> can be programmed with codes of up to three remote-control devices (e.g., garage-door opener, home security system, etc.).
 Map database covers major metropolitan areas in Canada and the 48 contiguous U.S. states.
 Coverage varies by market.
 Only available in certain areas. Includes a no-charge trial of three months.
 Estimated fuel consumption based on Government of Canada's 5-cycle testing method. Your actual fuel consumption will vary based on driving habits and other factors – use for comparison only. For more information on 5-cycle testing, visit http://whicles.nrca.gc.ca.

### Trims

#### RIDGELINE LX

#### KEY FEATURES:

- 3.5-litre, 24-valve, Direct Injection, SOHC, i-VTEC<sup>®</sup> V6 engine
- Variable Cylinder Management® (VCM®)
- Intelligent Variable Torque Management
- (i-VTM4™) AWD system
- Intelligent Traction Management System
- 6-speed automatic transmission with Grade Logic Control
- 18" aluminum-alloy wheels
- 2,268 kg (5,000 lbs) towing capacity In-Bed Trunk™
- Dual-action tailgate • 60/40 lift-up rear seat with underseat storage
- Heated front seats
- Front wiper de-icer
- Remote engine starter
- Body-coloured heated power door mirrors
- Body-coloured door handles
- Collision Mitigation Braking System<sup>™2</sup> (CMBS<sup>®</sup>) (HS\*)
- Forward Collision Warning<sup>2</sup> (FCW) system (HS\*)
- Lane Departure Warning<sup>2</sup> (LDW) system (HS\*)
- Road Departure Mitigation<sup>2</sup> (RDM) system (HS\*)
- Adaptive Cruise Control<sup>2</sup> (ACC) (HS\*)
- Lane Keeping Assist System<sup>2</sup> (LKAS) (HS\*)
- Hill Start Assist<sup>2</sup>
- Multi-angle rearview camera<sup>2</sup> with dynamic guidelines
- Proximity key entry system with pushbutton start
- Walk-away door lock
- HandsFreeLink<sup>™</sup>-bilingual Bluetooth<sup>®</sup> wireless mobile phone interface<sup>2,3</sup> with steering-wheel mounted controls
- Display Audio System<sup>2</sup> with HondaLink<sup>™2,3</sup>
- HondaLink<sup>™</sup> Assist Automatic Emergency
- Response System<sup>2,3,4</sup>
- Apple CarPlay<sup>™2,3</sup> / Android Auto<sup>™2,3</sup>
- 225-watt AM/FM/CD audio system with MP3/Windows
- Media® Audio playback capability and 7 speakers including subwoofer
- USB device connector<sup>3</sup> (2)
- 4-wheel Anti-lock Braking System<sup>2</sup> (ABS) with Brake
- Assist and Electronic Brake-force Distribution (EBD)
- Tire Pressure Monitoring System<sup>5</sup> (TPMS) with
- tire fill assist
- Trailer Stability Assist

#### **RIDGELINE TOURING**

- ADDS TO OR REPLACES EX-L FEATURES:
- Truck-Bed Audio System™
- 150W/400W truck-bed power outlet
- Display Audio System<sup>2</sup> with Honda Satellite-Linked Navigation System<sup>™2,8</sup> and bilingual Voice Recognition
- Blind Spot Information (BSI) system (replaces Honda LaneWatch™ blind spot display<sup>2</sup>)
- Rear Cross Traffic Monitor<sup>2</sup> system
- Ventilated front seats
- Driver's seat position memory
- Memory-linked power folding side mirrors with reverse gear tilt-down
- Rain-sensing windshield wipers
- Projector-beam LED headlights with auto on/off
- Auto high beam
- Integrated LED bed lights (2) with auto-off timer
- 540-watt AM/FM/CD Premium audio system with MP3/
- Windows Media® Audio playback capability and 8 speakers including subwoofer
- HD Radio<sup>™9</sup>
- USB device connector<sup>2</sup> (4)
- Adjustable passenger seat armrest
- Chrome door handles
- Power folding mirrors
- Silver bumper skid garnish
- Blue ambient lighting (footwell, door pocket, cupholders) Body-coloured heated power door mirrors

#### **RIDGELINE BLACK EDITION**

- ADDS TO OR REPLACES TOURING FEATURES:
- 18" aluminum-alloy wheels (Black)
- Black chrome front grille bar
- Black bumper skid garnish
- Black door handles
- Black Edition grille emblem
- Black Edition seat stitching and floor mats
- Red ambient lighting (footwell, door pocket, cupholders)

### Exterior & Interior Colours



Obsidian Blue Pearl





RIDGELINE SPORT

air-filtration system

• LED daytime running lights

HomeLink<sup>®</sup> remote system<sup>6</sup>

• Black bumper skid garnish

• Front and rear parking sensors

Auto-dimming rearview mirror

• Adjustable driver's seat armrest

RIDGELINE EX-L

SiriusXM<sup>™7</sup>

Acoustic windshield

Fog lights

ADDS TO OR REPLACES LX FEATURES:

• 18" aluminum-alloy wheels (Shark Grey)

• Honda LaneWatch<sup>™</sup> blind spot display<sup>2</sup>

• Tri-zone automatic climate control with

including power lumbar support

• One-touch power moonroof with tilt feature

• Driver's seat with 10-way power adjustment

• Mirror-integrated LED turn signal indicators

• Power sliding rear cabin window with defrost

ADDS TO OR REPLACES SPORT FEATURES:

• Perforated leather-trimmed seating surfaces

• Heated rear seats (outboard positions only)

Passenger's seat with 4-way power adjustment

• Heated leather-wrapped steering wheel

• Illuminated driver's and front passenger's vanity mirrors

- 1. Accessory towing kit required. Kits are available at an additional cost as a dealer-installed item. See your Owner's Manual for proper towing operation. 2. None of the features we describe are intended to replace the driver's responsibility to exercise due care while driving. Drivers should not use handheld devices or operate certain vehicle features unless it is safe and legal to do so. Some features have technological limitations. For additional feature information, limitations and restrictions, please visit www.honda.ca/disclaimers and refer to the vehicle's Owner's Manual.
- 3. Only compatible with certain devices and operating systems. Cellular data and/or voice charges may apply, including roaming charges and/or other amounts charged by your wireless carrier.
- 4. Operation requires wireless mobile phone to be paired with the vehicle. Operation is dependent upon cellular data and/or voice connection availability and GPS satellite signal reception.
- 5. For optimal tire wear and performance, the pressure should be checked regularly with a tire gauge. Do not rely solely on the monitor system
- 6. HomeLink® can be programmed with codes of up to three remote-control devices (e.g., garage-door opener, home security system, etc.).
- Only available in certain areas. Includes a no-charge trial of three months.
   Map database covers major metropolitan areas in Canada and the 48 contiguous U.S. states

9. Coverage varies by market.

Deep Scarlet Pearl

with painted black base

EX-L

TOURING

BLACK EDITION

