

2015



# Warranty Guide Plus Dealer Listing



00X38-H15-W000

<b>ODOMETER</b>	CHANGE	RECORD
-----------------	--------	--------

Should it be necessary to install a new odometer, please have your Honda dealer record the date of change and the kilometres listed on the original odometer here.

ODOMETER CHANGE AT:					
км	DATE	D	м	Y	

### Honda Owner's Guide To Warranty And Maintenance

This booklet provides valuable information about the Honda Five Year No Nonsense Warranty and maintenance of your new Honda.

Keep it with your Owner's Manual for quick, convenient reference.





### Table Of Contents

Welcome	3
WARRANTIES	
Warranty overview	5
Warranty chart	6
Power Train warranty parts list	
Associated warranties overview	9
Distributor's warranty	9
Power Train warranty	10
Emission control systems warranty	10
Emission parts list	11
Integrated Motor Assist System	13
Rust perforation warranty	14
Surface corrosion warranty	14
Audio and navigation components warranty	15
Battery warranty	15
Accessories warranty	16
Replacement parts warranty	17
Replacement muffler lifetime limited warranty.	
Tire warranty	
Warranty Limitations/Exceptions	18

Away from home repairs	
CUSTOMER RELATIONS Change of address/Ownership/Leasing	.23
Customer Relations Department	.24
HONDA CAR CARE Caring for your new Honda Genuine Honda parts and service overview	
MAINTENANCE Recommended Maintenance schedule	

#### DEALER LISTING

See Centre Section

Dear New Honda Owner,

Thank you for choosing Honda and welcome to the joy of Honda ownership.

Honda has a tradition of turning innovative ideas into products we believe will help make the world Greener, Safer and a little more Fun - that is The Honda Benefit. Plus, with quality, performance and durability built into every Honda vehicle, your ownership experience will be a pleasurable and reliable one.

What's more, our network of Honda Dealers believes in service excellence throughout the life of your vehicle ownership. Our No Nonsense Warranty and recommended maintenance schedule is your guarantee of worry-free ownership. And with Honda Plus you can enjoy prolonged peace of mind by choosing the coverage that works best for you.

For the Honda Dealer nearest you, please visit www.honda.ca, call 1-888-9-HONDA-9 or refer to the dealer listing following page 32 in this guide.

Again, welcome to the joy of Honda ownership and the beginning of a lifetime of driving excitement. Powered by Honda, driven by you.

Sincerely,

Jerry Chenkin

President and CEO

### The Honda Five Year No Nonsense Warranty. Your Secure Future Is Guaranteed.

Because your new Honda is an important personal investment, we designed the Honda No Nonsense Warranty to act as a guaranteed investment certificate.

In fact, its remarkable protection takes the incredible value of the Honda you have invested in, and increases it even further.

The Honda No Nonsense Warranty is an industry benchmark in customer protection and owner satisfaction.

The warranty information on the following pages covers all new Honda vehicles manufactured by Honda Motor Company Ltd., sold by authorized Honda automobile dealers within Canada, and normally operated in Canada.

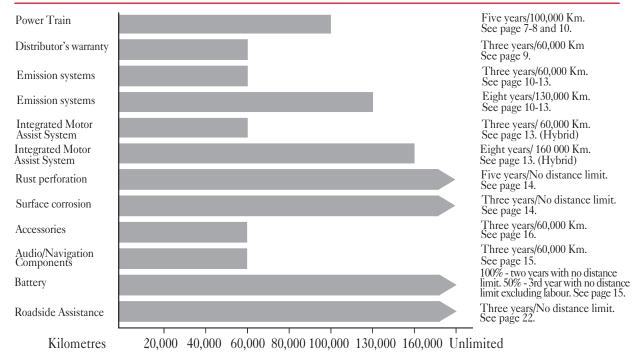
For your added peace of mind, it is backed by Honda Canada Inc., on behalf of Honda Motor Co. Ltd., Tokyo, Japan. Wherever you see the word "Honda", you may assume that it refers to either Honda Canada Inc., or Honda Motor Company Ltd., whichever is more appropriate to the text.



In addition to the Honda Five Year/100,000 Km No Nonsense Warranty, you and your new Honda are also protected by an additional series of warranties for items such as emission controls, body corrosion, and more. Specific details on these warranties are also included in this section.

Take a few moments to review them. You'll find them refreshingly straightforward, and very reassuring.

### 2015 Warranty Coverage. Honda Elevates Your Comfort Quotient.



The owner of the vehicle is responsible to report to an authorized Honda dealer in Canada any items which they feel are defective, and request warranty coverage, if applicable, within the terms of the warranty. The vehicle must be made available to the dealer for warranty repairs within the warranty period.

### Honda Warranty Protection Makes Power Train Components a Minor Concern.

Remarkable as the Five Year /100,000 Km No Nonsense Warranty is, there are some things about it that make it even more so. For instance, you pay nothing extra for this extensive coverage. It's as much a part of your new Honda as the wheels and engine.

Also, there are no deductibles to pay should your Honda ever require repairs covered by this warranty.

And, if you sell your Honda before the warranty expires, the Honda Five Year /100,000 Km No Nonsense Warranty transfers to the new owner - at no charge. A welcome fact that can make your Honda worth even more at trade-in time.

A check list of all the items covered by the Honda Five Year /100,000 Km No Nonsense Warranty is shown on page 8.

### Power Train Component List

### **ENGINE** Cylinder block and all internal parts Cylinder head and all internal parts Camshaft and valve train \*Timing belt, balancer belt and tensioner (if equipped) Oil pump Oil pan Seals and gaskets Flywheel EFI Main Relay Water Pump Fuel Pump V6 Water passage gasket

#### **TRANSAXLE**

<b>/</b>	Transmission and differential housing and all internal parts
<b>/</b>	Torque converter on automatic transmission
/	Driveshafts
<b>/</b>	CV joints
1	4WD Transfer Case and Dual Pump Assy
<b>/</b>	Front and Rear Hubs
1	Wheel Bearings Front and Rear

#### OCCUPANT PROTECTION

<b>/</b>	Seat belts
/	Seat belt warning control unit
<b>/</b>	SRS air bag module
/	SRS control unit/sensors
/	SRS harness

Any components not specifically listed above are excluded from the Power Train Component Warranty.

<sup>\*</sup> Timing belts are considered to be a maintenance item. Replacement at or before (at the customer's discretion) the scheduled interval (see the owner's manual) is required; such replacement is the vehicle owner's responsibility and is not covered by warranty.

### Additional Warranties For Your Extra Protection.

While the Honda No Nonsense Warranty is one of the best in the business, your Honda's protection goes even further by providing you with a comprehensive safety net of additional warranty packages.

Like the Honda No Nonsense Warranty, there is no extra charge for this protection. These warranty packages may be transferred to a new owner at no additional charge. And there is no deductible charge for any repair made under them.

For up to three years from the original vehicle registration date, towing to the nearest Honda dealer is also covered if the failure is warrantable and as a result, the vehicle is inoperable or unsafe to drive.

As is the case with all warranties, there are some exceptions to the rule. Differences in driving styles, regional driving conditions, and items which, through normal wear, require regular maintenance or replacement are exempted from warranty coverage. We have taken great care to see that they have been properly highlighted in this booklet. We think you will find these addenda to be most reasonable, and of little ground for concern.

All Honda warranties begin on the date the vehicle is delivered to the first retail purchaser or, if the vehicle is leased or placed in service as a demonstration vehicle, the date the vehicle is first placed in service.

#### 1. YOUR DISTRIBUTOR'S WARRANTY.

Three Years or 60,000 Km, whichever occurs first.

This warranty is your guarantee that under normal use and maintenance, your new Honda (including all power train components) will be free from any defects in material and workmanship.

If any defects should be found and reported to a Honda dealer during the warranty period, necessary repairs with new or remanufactured Honda parts that meet Honda's quality standards or Honda-approved equivalents will be made at no cost to you for parts and labour immediately upon acknowledgement by Honda that such defects are attributable to faulty material or workmanship at the time of manufacture. These repairs should be completed immediately.

Please note, light bulbs and wiper inserts are limited to one year/20,000 Km, whichever comes first. Floor Mats are limited to one year. Any other exceptions to this warranty are outlined on pages 18-20 of this booklet.

### Additional Warranties For Your Extra Protection.

#### 2. YOUR POWER TRAIN COMPONENT WARRANTY.

Five years or 100,000 Km, whichever occurs first.

This warranty takes over upon expiry of your Distributor's Warranty. It is free to the original owner, and transferrable to subsequent owners upon registration with Honda. Your Power Train Component Warranty coverage is limited to the items listed on page 8.

Your Power Train Component Warranty guarantees that, under normal use and maintenance, all specified power train components will continue to be free from defects in material and workmanship.

Should any defects be found in these components and the vehicle is made available to a Honda dealer within the warranty period, necessary repairs and replacements with new or remanufactured Honda parts that meet Honda's quality standards, or Honda-approved equivalents will be made at no cost to you for parts and labour immediately upon acknowledgement by Honda that such defects are attributable to faulty material or workmanship at the time of manufacture. These repairs should be completed immediately. Please refer to pages 18-20 for exclusions or situations under which these items may be excluded from coverage.

#### 3. YOUR EMISSION CONTROL SYSTEMS WARRANTY.

Three years or 60,000 Km, whichever occurs first.

This warranty guarantees that the emission control systems in your new Honda conform with all published Canadian Federal and Provincial emission control standards.

Any defects in material and workmanship in the emission control systems which cause non-compliance with those standards will be repaired or replaced with new or remanufactured Honda parts that meet Honda's quality standards, or Honda-approved parts at no cost to you.

This will be done immediately upon acknowledgement by Honda that such defects are attributable to faulty material or workmanship at the time of original manufacture. These repairs should be completed immediately.

If your vehicle is registered in a province where that province or your local jurisdiction has a mandatory Inspection and Maintenance (I/M) Program, you may also be eligible for Emissions Performance Warranty coverage for a period of 3 years/60,000 km, whichever comes first. Under this warranty, if your vehicle fails an approved I/M test, Honda will repair, replace or adjust any necessary emission control system part listed on pages 11, 12 and 13 without charge for labour, diagnosis or parts.

Please turn to pages 18-20 of this booklet for a brief explanation of exceptions to this warranty.

### **Emissions Parts List**

#### PARTS COVERED FOR 3 YEARS/60,000 KM BY THE EMISSIONS WARRANTIES

NOTE: Your vehicle may not be equipped with all the parts listed. Other parts may be covered. Contact an authorized Honda automobile dealer for further information.

### EVAPORATIVE AND REFUELING EMISSIONS CONTROL SYSTEM

<b>\</b>	Fuel Tank
/	Fuel Tank Vapour Recirculation Tube
/	Fuel Tank Vapour Control Valves*
<b>\</b>	Fuel Tank Vapour/Liquid Separation Control Valves*
<b>\</b>	Fuel Tank Pressure Sensor
/	Fuel Pressure Regulator
/	Fuel Filter *
/	Fuel Fill Pipe
/	Fuel Fill Cap
/	Evaporative Emissions Canister
<b>\</b>	Evaporative Emissions Valves
/	Evaporative Emissions lines and Hoses

### EXHAUST GAS RECIRCULATION (EGR) SYSTEM

<b>/</b>	EGR Pipe
/	EGR valve
/	EGR Valve Position Sensor

#### **EXHAUST SYSTEM**

*	Three-way catalytic converter
/	Exhaust pipe (engine to catalytic converter or between converters)
<b>/</b>	Exhaust Manifold

★ Indicates parts covered for 8 years/130,000 Km.

#### **CRANKCASE CONTROL SYSTEM**

/	Positive Crankcase Ventilation (PCV) valve
/	Engine oil fill cap

\* Fuel filter replacement and fuel tank flushing are covered when contamination results from a defect in material or workmanship.

#### **INTAKE AIR SYSTEM**

<b>/</b>	Throttle Body
<b>/</b>	Throttle Position Sensor
<b>/</b>	Throttle Actuator
<b>/</b>	Mass Airflow Sensor
<b>/</b>	Intake Manifold Assembly
<b>/</b>	Intake Manifold Tuning Valve Assembly
<b>/</b>	Air Cleaner Housing
<b>/</b>	Air Cleaner Housing Cover
<b>/</b>	Air Cleaner Element ***
<b>/</b>	Intake Air Resonator
<b>/</b>	Intake Air Ducts

<sup>\*\*</sup> Covered up to the first required replacement only; see the maintenance schedule in the owner's manual.

#### **IGNITION SYSTEM**

1	Ignition Coils
<b>/</b>	Crankshaft Position Sensor
1	Camshaft Position Sensor
<b>/</b>	Spark Plugs

### VALVE TIMING/CONTROL SYSTEM

<b>/</b>	Rocker Arm Control Valve Assembly
<b>/</b>	Rocker Arm Control Oil Pressure Switch/Sensor
<b>/</b>	Rocker Arm Oil Control Solenoid
<b>/</b>	Variable Valve Timing Control Actuator
<b>/</b>	Variable Valve Timing Control Oil Control Solenoid Valve
<b>/</b>	Engine Oil Pressure Sensor

#### **FUEL INJECTION SYSTEM**

*	Engine/Powertrain Control Module (ECM/PCM) (including Barometric Pressure Sensor and Software Upgrades)
<b>/</b>	Fuel injectors
<b>/</b>	Fuel Rail & Fuel Lines
<b>/</b>	MAP/MAF Sensor
/	Oxygen & Air Fuel Ratio Sensors
/	Engine Coolant Temperature Sensor
/	Intake air temperature sensor
/	Knock Sensor
<b>/</b>	Thermostat
/	Accelerator Pedal Module & Position Sensors

#### **MISCELLANEOUS PARTS**

/	Hoses, clamps, brackets, piping bolts and
V	gaskets associated with these systems

#### TRANSMISSION CONTROL SYSTEM

<b>/</b>	Input Shaft (mainshaft) Speed Sensor
/	Output Shaft (Countershaft) Speed Sensor
/	Shift Solenoid and Clutch Pressure Control Solenoid Valves
/	Transmission Fluid Pressure Switch
/	Shift Control Solenoid Valves
/	Transmission Range Sensor
/	Transmission Range Switch
/	CVT Speed Sensors
<b>/</b>	CVT Pressure Control Valves/Valve Body
/	Vehicle Speed Sensor

#### **OBD SYSTEM**

*	Data Link Connector (DLC)
*	Malfunction Indicator Lamp (MIL)

★ Indicates parts covered for 8 years/130,000 Km.

#### **INTEGRATED MOTOR ASSIST SYSTEM**

Motor Stator							
Motor rotor							
DC-DC Converter							
Motor Control Module							
Battery assembly							
Motor power inverter module							
Battery condition monitor module							
Voltage Converter Module							

### ■ Indicates parts covered for 8 years/160,000 Km.

#### **INTEGRATED MOTOR ASSIST SYSTEM**

<b>/</b>	Bus Bar
<b>/</b>	Motor Control Module Relay
<b>/</b>	Motor Commutation Sensor
<b>/</b>	Motor Rotor Position Sensor
<b>/</b>	Motor Power Cable
<b>/</b>	High Voltage Motor Power Inverter Module Cable
<b>/</b>	Motor Power Inverter Module/Battery Module Fan Assembly (including Air Ducts)
<b>\</b>	High Speed Motor Power Inverter Module Fan Control Relay
<b>\</b>	Battery Current Sensor
<b>/</b>	Motor Drive Module Capacitor
/	Motor Current Sensor

### Additional Warranties For Your Extra Protection.

#### 4. YOUR RUST PERFORATION WARRANTY.

Five years. No distance limit.

This warranty is your guarantee that your new Honda vehicle's body will be free from perforation due to corrosion. Honda will repair or replace any original body component that rusts completely through from the inside out (perforated by corrosion), for a period of five years from the date of first registration.

Components of the vehicle body include any moving or non-moving metal parts of the vehicle chassis, but do not include those components which form part of the vehicle power train, steering, suspension, braking, cooling, heating or exhaust systems, or metal trim and mouldings.

Application of additional corrosion inhibiting materials is unnecessary and not recommended by Honda.

#### 5. YOUR SURFACE CORROSION WARRANTY.

Three years, no distance limit.

Three years or 60,000 Km whichever comes first, on paint defects.

Surface corrosion is defined as corrosion affecting the readily visible surface area of any components of the vehicle's body. It does not include the vehicle underbody, external damage to paint or plated surfaces or corrosion caused by stone chips or other impacts.

This warranty guarantees that the surface of your new Honda vehicle's body will be free from any readily visible corrosion for a period of three years from the date of first registration.

Additionally, this warranty guarantees that your new Honda will be free from any paint related defects for three years/60,000 Km.

If any defects which cause perforation or surface corrosion should be found and reported to a Honda dealer during the periods stated, Honda will repair or replace such defects to any original body panels, including those repaired or replaced under this warranty, provided that you demonstrate adherence to the care and maintenance guidelines as outlined in this booklet. These repairs should be completed immediately.

All defective parts replaced under this warranty become the property of Honda.

Please note, to retain full warranty coverage, body panels replaced due to accident or damage, must be genuine Honda parts or Honda-approved parts.

Also, paint damage caused by road debris, acid rain, tree sap, bird droppings and industrial fallout are not covered by this warranty.

You will find further details on pages 18-20 of this booklet.

### Additional Warranties For Your Extra Protection.

#### 6. YOUR AUDIO AND NAVIGATION COMPONENTS WARRANTY.

Three years or 60,000 Km, whichever comes first.

This warranty guarantees that each original equipment or genuine Honda accessory radio, compact disc player or changer and navigation system will be free from defects in material and workmanship for a period of three years/60,000 Km from date of first registration.

If any defects should be found and reported to a Honda dealer within this period, necessary repairs or replacements with new or remanufactured Honda parts that meet Honda's quality standards, or Honda-approved equivalents will be made at no cost to you for parts and labour immediately upon Honda's acknowledgement that such defects are attributable to faulty material or workmanship at the time of manufacture. These repairs should be completed immediately.

Dealer installed audio and navigation components that are not genuine Honda are not covered by this warranty.

Pages 18-20 of this booklet contain any exceptions or exclusions from this warranty.

#### 7. YOUR BATTERY WARRANTY.

Up to three years, prorated. No distance limit.

This warranty is your guarantee that the original battery installed in your new Honda vehicle will be free from defects in material and workmanship for a period of three years from date of first registration.

If any defects should be found and reported to a Honda dealer within the first twenty-four months, the battery will be replaced at no cost to you for parts and labour immediately upon Honda's acknowledgement that such defects are attributable to faulty material or workmanship at the time of original manufacture.

If any defects should be found after twenty-four months, and prior to the expiry of three years from the date of first registration, your authorized Honda dealer will credit you with an adjustment against your purchase from him or her of a new battery. The credit will be 50% of the manufacturer's retail price in effect at the time of replacement (excluding labour).

Exclusions to this warranty are noted on pages 18-20 of this booklet.

For the integrated motor assist system battery coverage, see the IMA parts list on page 13.

#### 8. YOUR GENUINE HONDA ACCESSORY WARRANTY

Three years or 60,000 Km, whichever comes first.

This warranty guarantees that Genuine Honda accessories installed by a Honda dealer at time of, or prior to, retail sale of the vehicle, will be free from defects in material and workmanship for a period of three years/ 60,000 Km from date of first registration.

Accessories installed by a Honda dealer after retail sale are warranted for the remainder of the three years/ 60,000 Km, but not less than one year/20,000 Km from the date of installation. Accessories purchased from but not installed by a Honda dealer are covered for one year/20,000 Km from the purchase date.

#### **EXCEPTIONS:**

Floor Mats 1 year Nose Masks 1 year Apparel 30 days

Aluminum Rims Surface finish damaged by external

causes (i.e. car wash, curb, stone chipping, non OE wheel weights).

Light Bulbs 1 year/20,000 km, whichever

comes first.

If any defects should be found and reported to a Honda dealer within the specified period, necessary repairs or replacements will be made at no cost to you immediately upon Honda's acknowledgement that such defects are attributable to faulty material or workmanship at the time of original manufacture. These repairs should be completed immediately. If the accessory was installed by anyone other than a Honda dealer, it will be repaired or replaced without charge for the parts, but you must pay the labour.

Exclusions to this warranty are noted on pages 18-20 of this booklet.

### Additional Warranties For Your Extra Protection

#### 9. YOUR GENUINE HONDA REPLACEMENT PARTS WARRANTY

One year or 20,000 Km, whichever comes first.

This warranty guarantees that Genuine Honda replacement parts purchased by you will be free from defects in material or workmanship for a period of one year/20,000 Km from their date of purchase.

If any defects should be found and reported to a Honda dealer within this period, necessary repairs or replacements will be made at no cost to you immediately upon Honda's acknowledgement that such defects are attributable to faulty material or workmanship at time of original manufacture. These repairs should be completed immediately. If the part was installed by anyone other than a Honda dealer, it will be repaired or replaced without charge for the part, but you must pay the labour.

Exclusions to this warranty are noted on pages 18-20 of this booklet.

Parts or components replaced during the original vehicle warranties receive the balance of the original applicable warranty.

#### 10. YOUR REPLACEMENT MUFFLER LIFETIME LIMITED WARRANTY

This warranty guarantees that genuine Honda replacement mufflers will be free from defects in material and workmanship for as long as the original purchaser of that muffler owns the Honda vehicle on which it was installed by an authorized Honda dealer.

If any defects should be found and reported to a Honda dealer, replacement will be made at no cost to you for parts or labour.\* These repairs should be completed immediately.

Please retain and present your proof of purchase to be eligible for this coverage.

\*Exclusions to this warranty are noted on pages 18-20 of this booklet.

#### 11. YOUR TIRE WARRANTY

The tires originally installed on your new Honda vehicle are warranted by their respective manufacturers and not by Honda. If an original tire on your new Honda has a defect in material or workmanship, please contact the tire manufacturer or ask your authorized Honda automobile dealer for assistance.

### Exceptionally Few Exceptions.

### YOUR DISTRIBUTOR'S WARRANTY, POWER TRAIN COMPONENT WARRANTY AND EMISSION CONTROL SYSTEMS WARRANTY COVER:

Any factory installed part, except normal maintenance or expendable parts specifically listed in the following two paragraphs:

Normal maintenance includes wheel balance, alignment and tire rotation, brake and clutch adjustment, tightening of nuts, bolts and fittings, engine tune-up, headlight alignment, and general adjustments which may from time to time be required.

Expendable parts include replacement of filters, fuses, brake linings, clutch friction disc, belts, coolants, hoses, lubricants, and other parts subject to natural wear. Light bulbs are limited to 1 year/20,000 Km. Floor mats are limited to one year.

#### NO WARRANTY SHALL COVER:

- 1. Any repairs required as a result of a lack of required maintenance, or use (e.g. recharging discharged batteries).
- 2. Any repairs required as a result of a collision, accident, neglect, racing, or misuse.
- 3. Any repairs required as a result of remodelling or modifications made to accommodate or install any accessories, attachments, parts or devices which have not been tested and approved by Honda.
- 4. Any vehicle on which the odometer or emission control systems have been altered, modified or remodelled and rendered inoperative or the true

distance travelled cannot be determined.

- 5. Any warranty repair not diagnosed and/or performed by an authorized Honda dealer.
  - 6. Deterioration due to normal wear or exposure.
- 7. Vehicles which have for any reason been declared a total loss or sold for salvage purposes or reconstruction.
- 8. Vehicles which have been repaired with parts not made or supplied by Honda, and this part is responsible for the failure or malfunction.
- 9. Damage to paint, glass, and other exterior items due to road hazards.
- 10. Resurfacing/replacing brake rotors due to corrosion, brake squeal or scoring.
- 11. Replacement of parts or components when a repair is deemed appropriate (e.g. brake rotor resurfacing or engine block reboring).
- 12. Replacement of batteries for the keyless entry or security key fobs over 1 year.
- 13. Any repairs for vehicles exported from Canada to other Countries by individuals or organizations other than Honda, and where such vehicles are normally operated outside Canada.
- 14. Replacement or repair of audio and/or navigation components when damage or inoperation is due to fluid, broken or stuck CDs, DVDs or foreign objects in the compact disc/DVD carrier etc., are not warrantable.

### Exceptionally Few Exceptions.

### YOUR RUST PERFORATION AND SURFACE CORROSION WARRANTIES DO NOT COVER:

- 1. Body panel rust caused by abuse or lack of maintenance.
- 2. Rust where paint has been damaged by normal road hazards such as stones and debris.
- 3. Rust caused by a body panel being submerged in water, sand or mud, or exposed to corrosive gas or environmental fallout.
  - 4. Rusting or perforation of an accessory component.
- 5. Paint matching. Due to the effects caused by time and the environment, Honda reserves the right to decide whether painting the repaired or replaced panel to match the original finish is practical. Honda will not under any circumstances pay for painting the entire vehicle solely for paint matching.

#### YOUR GENUINE HONDA ACCESSORY WARRANTY DOES NOT COVER:

- 1. Any accessory installed improperly on a Honda other than the year or model it was designed to fit.
  - 2. Honda accessories purchased outside of Canada.
- 3. Any claim presented without adequate proof of accessory purchase and/or installation date and odometer reading at time of installation.

### YOUR GENUINE HONDA REPLACEMENT PARTS WARRANTY DOES NOT COVER:

- 1. Any claim presented without adequate proof of purchase date, installation date and odometer reading at the time of installation.
- 2. Parts considered to be normal maintenance items such as filters, brake linings, etc., unless they are defective in material or workmanship.
- 3. Parts installed in vehicles used for racing, competition or off-road applications.

### YOUR REPLACEMENT MUFFLER LIFETIME LIMITED WARRANTY DOES NOT COVER:

- 1. All other exhaust system parts such as pipes, hangers, clamps, gaskets or other mounting hardware.
- 2. Mufflers supplied as original equipment or any muffler installed while the Distributor's Warranty is in effect.
- 3. Replacement mufflers not originally installed by a Honda dealer.
- 4. Additional labour and/or exhaust system parts which are damaged while performing warranty repairs under this warranty.

### Exceptionally Few Exceptions.

#### SPECIAL NOTES ON WARRANTIES AND RESPONSIBILITIES.

The warranties set forth in this brochure are the only and the entire written warranties given by Honda with respect to your Honda vehicle.

- 1. No dealer or his agent or employee is authorized or empowered to extend or enlarge upon these warranties on behalf of Honda by any written or oral statement or advertisement (except through a Honda Plus extended warranty contract).
- 2. To the extent the law permits, Honda disclaims any responsibility for loss of time or use of the vehicle, transportation or towing cost (except as described in this booklet) and any other indirect, incidental or consequential damages, inconveniences or commercial loss.

- 3. Honda reserves the right at any time to make changes in design or specification of any Honda vehicle or any part, without notice and without incurring obligation to make or install similar changes on vehicles and/or parts previously purchased.
- 4. The provisions contained in the written warranties set forth above are not intended to limit, modify, take away from, disclaim or exclude any warranties set forth in the operation of the Consumer Products Warranty Act, 1977 (Saskatchewan), The Consumer Product Warranty and Liability Act (New Brunswick), The Consumer Protection Act (Quebec), or any other provincial or federal legislation.

### Away From Home Repairs

#### **EMERGENCY REPAIRS**

Honda recognizes that your vehicle could develop a serious problem needing immediate repair when you are away from home and it was necessary to perform that repair at a facility other than a Honda dealer. Honda will reimburse you for the repair if:

- The repair would normally be covered by one of the warranties in this booklet.
- All Honda dealers within 150 Km of the breakdown were closed at the time, or there were no Honda dealers within 150 Km.

and

• The vehicle was immobile, or attempting to drive the vehicle would cause further damage or be unsafe.

and

• The repair was necessary to permit you to continue your trip to your destination or your home.

For reimbursement of repair costs, go to your local Honda automobile dealer. You must show a copy of the paid receipt, and the replaced part(s). The dealer will reimburse you for the parts and you will be reimbursed for labour at a geographically-appropriate labour rate for Honda's recommended time allowance.

#### EMERGENCY REPAIRS IN THE U.S.A.

Warranty coverage on your Honda is provided by Honda Canada through Canadian Honda automobile dealers. Canadians who are in the U.S. on vacation, or who are temporarily located in the U.S. for business reasons may obtain warranty coverage from a local U.S. Honda dealer. Because Canadian Warranty Coverage may differ from U.S. Warranties, owners of Canadian vehicles should have documentation with them to confirm the original date of purchase of their vehicle, entitlement to warranty coverage, as well as a copy of this Warranty book to indicate their applicable coverage to the U.S. dealer.

#### RELOCATING OUTSIDE CANADA OR EXPORTING YOUR VEHICLE

New Hondas sold in Canada are designed to comply with Canadian safety and emissions standards. If you plan to export your Honda to another country and register it there, we recommend that you contact the Honda distributor or vehicle import agency in that country to determine their requirements. Honda Canada does not have this information.

Also, be advised that any modifications to your Honda that may be required to meet another country's standards may be expensive, and getting your Honda serviced in another country may be difficult.

### Honda Plus

#### **HONDA PLUS**

If you plan to drive your new Honda for a longer period of time or a higher number of kilometres than covered by the Honda warranties already mentioned, Honda Plus will be of interest to you.

Honda Plus offers you a choice of protection packages. Ask your Honda dealer for the Honda Plus package that meets your needs. These protection packages are:

	Comprehensive	Roadside Assistance
5 years/100,000 km	<b>/</b> 1	<b>√</b> ②
6 years/100,000 km	<b>/</b> 1	<b>/</b> ②
6 years/160,000 km	<b>/</b> 1	<b>√</b> ②
7 years/130,000 km	<b>/</b> 1	✓2
7 years/160,000 km	<b>/</b> 1	<b>/</b> 2
7 years/200,000 km	<b>/</b> 1	<b>/</b> 2
8 years/200,000 km	<b>/</b> 1	<b>/</b> 2
FLEXIBLE PLAN		
First Period - 4 years/100,000 km	<b>/</b> 1	<b>/</b> 2
Second Period - 3 years/60,000km	n 🗸 ③	<b>/</b> 2
OR		
First Period - 5 years/120,000km	<b>/</b> 1	<b>/</b> ②
Second Period - 2 years/40,000km	n 🗸 ③	<b>/</b> 2

Time starts from original vehicle registration date and ends at the time or distance travelled limitation, whichever comes first.

<sup>3</sup> Extends the First Period of coverage.



#### LEASES.

You can now protect your lease investment with an Upgradeable Plus for Lease ("UPL"). Here's how it works: at the time you lease your vehicle, you can pick up a Comprehensive Plan for the First Period. If you later purchase your vehicle, or determine that you will be driving more than the kilometre term purchased in the First Period of your lease, you have the option to upgrade your UPL Plan for the Second Period of Coverage. The Second Period of Coverage must be purchased before the First Period of Coverage matures.

Regardless of whether you lease or purchase your vehicle, you will find the coverage to be both extensive and of the superior quality that is synonymous with the Honda name. Plans are transferable under most conditions, to the next owner, making your vehicle investment that much more appealing.

#### ROADSIDE ASSISTANCE.

As a valued owner of a new Honda vehicle, you are entitled to the Roadside Assistance Program, in addition to your "Manufacturer's Vehicle Warranties".

Honda Plus provides a network of more than 20,000 approved towing and roadside service facilities. Every one is pre-screened and qualified to provide round-the-clock towing and roadside assistance.

In the event of a breakdown or an emergency anywhere in Canada or while travelling in the continental U.S.A., simply call 1-800-465-PLUS (7587) and help will be on the way.

Honda Plus Roadside Assistance will automatically provide you with roadside coverage for a minimum period of (3) years dependent on the product purchased and commencing from the date of first registration, to minimize inconvenience resulting from unforeseen mechanical breakdowns, lockouts and accidents. Refer to your roadside assistance booklet for details.

<sup>2</sup> Extends the original Roadside Assistance coverage period.

### Change of Address / Ownership / Leasing

### DON'T MAKE A MOVE WITHOUT LETTING YOUR HONDA DEALER KNOW.

If moving to a new town, or a different part of town means changing Honda dealers, be sure you visit your new Honda dealer so that he or she may register you as an owner. Please do so as soon as possible. That way we'll be able to keep you up-to-date on important Honda news releases and money-saving promotions. Plus, you'll help avoid any lapses in your maintenance schedule or confusion in your warranty coverage.

#### SAME HONDA, PROUD NEW OWNER.

New or used, we're glad you chose Honda. And we'd like to keep in touch with you so that you can enjoy all the benefits of Honda product updates and special promotions for Honda owners. Your local Honda dealer will be pleased to see to it that you and your Honda are on our mailing list. So make the first trip in your Honda a visit to your Honda dealer.

### LEASING YOUR HONDA? YOU CAN STILL BE KEPT INFORMED.

While your leased Honda is owned by the leasing company, you can still receive information updates and exciting special promotion releases directly from us. Simply visit your Honda dealer and register with him or her. That way you won't miss any of the added benefits that come with driving a new Honda.

#### CHANGE OF OWNERSHIP INFORMATION CARD.

For your convenience, a change of owner information card may be found in the centre of this book. Please complete it and mail it to us to be sure our vehicle files are kept accurate and up-to-date.

#### PLEASE ACCEPT OUR NEW PRIVACY STATEMENT BELOW:

I understand that Honda, its affiliates, Dealers and service providers collect, use and disclose my personal information for the purposes of (i) completing my purchase, finance or lease transaction; (ii) maintaining my warranty and customer service records; (iii) conducting customer service campaigns; (iv) providing me with marketing information; and (v) for legal and other business purposes. I consent to Honda, its affiliates, Dealers and service providers contacting me by telephone or sending commercial electronic messages to me, including email and text messages. I can contact Honda at 1-888-946-6329 or 180 Honda Boulevard, Markham, Ontario, L6C 0H9, and my Dealer if I no longer consent to these uses and to update or correct my personal information.

### Problems Are No Problem For Your Honda Dealer

Your Honda dealer should be able to solve any problem or answer any question regarding the service and operation of your Honda. Should a special problem arise, please follow these steps:

- 1. Contact the Service Manager at your dealership. If he or she is unable to resolve the matter;
- 2. Contact the Dealer Principal or General Manager of the dealership. Then, if necessary;
- 3. Contact Honda Customer Relations Department at the address below.

HONDA CANADA INC. 180 Honda Boulevard Markham, ON L6C 0H9

www.honda.ca

Telephone Toll Free: 1-888-946-6329 Fax Toll Free: 1-877-939-0909 E-mail: honda cr@ch.honda.com

Your complete satisfaction is our paramount goal. We will do all that is possible to ensure that your experience of owning and driving a Honda is always a pleasurable one.

## Our Dedication To Your Satisfaction Goes Even Farther.

Occasionally a customer complaint cannot be resolved through the three step Customer Satisfaction Procedure described previously. If, after exhausting these procedures your problem is still not resolved, you have yet another option.

Honda endeavours to resolve all of customer vehicle concerns through our dealer network and with our direct assistance where necessary. Occasionally a customer complaint cannot be resolved despite our best efforts.

In these instances, you may wish to contact the Canadian Motor Vehicle Arbitration Plan (CAMVAP). CAMVAP is an independent organization that assists in resolving disputes with the manufacturer about defects in your vehicle's assembly or materials or, how the manufacturer is applying or administering its new vehicle warranty.

For more information on CAMVAP, and to obtain a copy of the CAMVAP consumer guide entitled "Your Guide to CAMVAP", please call 1-800-207-0685 or see CAMVAP's website (www.camvap.ca)

### With A Little Care, Your Honda Investment Will Pay Even Greater Dividends.

In designing and building your new Honda we have employed some of the most advanced rust-inhibiting treatments and techniques available. Double-sided, electro-galvanized steel has been used extensively and the rugged unit-body has been designed to eliminate many potential rust areas.

Our attention to these details, combined with a little extra attention on your part can help keep your Honda sparkling and rust-free a lot longer, especially when you know the tricks of the trade.

Rust is caused by two factors. The first is the accumulation of dirt and moisture in hard to get at cavities and other areas under your vehicle. The second is the removal of paint and protective coatings on the outside and underneath the vehicle caused by stones, gravel or minor accidents.

While it is difficult to generalize, certain environmental conditions affect the rate of corrosion. Regions which experience high relative humidity, especially when temperatures are above the freezing point will be subject to accelerated corrosion. Also, regions where the atmosphere is affected by industrial pollution or where salt is used for de-icing roads are prime candidates for increased rates of corrosion.

#### A GOOD WASHING DOES MORE GOOD THAN YOU'D THINK.

You should wash your vehicle at regular intervals, and at least once a week under adverse conditions. When washing, be sure that your Honda is in the shade and the paint surface is cool. Begin by softening up the dirt on the underside of the body and radiator area with a jet of water. Then rinse the entire body until the dirt is loosened up.

Next, wash the dirt off using a sponge and plenty of soapy water. A soap specialized for washing vehicles is available from your Honda dealer. Or a mild dish washing detergent mixed with fresh, clean, lukewarm (not hot) water may be used. After soaping, the vehicle should be rinsed thoroughly.

After each washing, take a moment to inspect the body finish for any nicks or scratches in the paint which could give rust a place to begin.

Also, check the underside of the vehicle to ensure that it is free from built-up dirt and that all protective undercoatings are intact.

Be careful to clear out any drain holes in the bottom of the doors and the tailgates on models so equipped. If your Honda has ventilation holes in the bottom of either the rocker panels or the rear fenders, they should also be cleared out. You should also inspect the strips adjoining all windows to ensure that they are diverting water from entering the body panels.

Hot water is not recommended, especially in freezing conditions as it may cause painted surfaces to crack. Also, in freezing conditions, do not wash your vehicle unless you can dry it completely. Door locks and rubber seals are particularly sensitive to damage caused by freezing.

During the winter months it is important to clean your Honda's underside with either high pressure water or steam. This should include the wheelhousings, bumpers, the muffler, tailpipe and brackets.

If you are unable to perform this yourself, you should locate a car wash equipped to perform this service.

In choosing a car wash you should be aware that recycled cleaning solutions which have not been adequately treated have proven to be contributing factors to corrosion. Check with your car wash operator. These recommendations also apply to vehicles used in areas known to be above normal in atmospheric salts (such as coastal regions) and those having above normal atmospheric corrosives such as sulphur dioxide.

#### TOUCH UP TIPS.

If any metal has been exposed due to scratches or chips from road debris, the area should be treated immediately, by your Honda dealer, a qualified auto body repair shop or yourself. If you choose to do the job yourself, here are some important pointers:

- 1. Scrape the damaged surface completely clean of any rust with sandpaper, a penknife or similar object.
  - 2. Apply an anti-rust primer to the area and let it dry.
- 3. After drying, sand the edges for smoothness without exposing more metal.
- 4. Apply the matching touch-up paint which is available from your Honda dealer's Parts Department.

If only the exterior paint has been chipped, and no metal has been exposed, simply sand the edges smooth and apply the matching body paint.

Anytime you see an indication of either cosmetic or external corrosion, or perforation corrosion, however caused, you should attend to it immediately to prevent further damage.

### With a Little Care, Your Honda Investment Will Pay Even Greater Dividends

Should your Honda sustain more serious body damage, you should have it restored to original condition by your Honda dealer or a qualified auto body shop. If you choose the latter, make certain that all replaced or repaired parts have been protected against corrosion.

Also, to maintain your Rust Perforation and Surface Corrosion warranties, ensure that only genuine Honda parts or Honda-approved parts are used as replacements.

#### CHECK THE PASSENGER AND CARGO COMPARTMENTS.

Not all corrosion begins on the outside of your vehicle. Moisture is often trapped under the floor carpets or trunk mats. In time, it can corrode and weaken the floor and trunk panels. You can help prevent this by removing any loose protective mats and allowing them and the area under them to dry. The use of a wet-type vacuum cleaner will also be helpful.

Certain cargoes, such as chemicals, fertilizer, cleaners, and de-icing salts are particularly corrosive in nature. Transporting these materials makes it necessary for owners to take special precautions to protect their vehicles from related corrosion.

#### CHOOSE THE RIGHT MUD AND STONE SHIELDS.

If you do much of your driving on gravel and loose stone surfaces, or on roads that are heavily salted, consider buying mud or stone shields which mount on the lower body edge behind each wheel. For best results, the shield should extend as close to the road as is practical. Small, purely decorative shields may be of little benefit. Also, be sure the fitting of such shields is also corrosion resistant. Your Honda dealer has mud and stone shields specifically designed for your Honda and will be pleased to properly install them for you.

#### GARAGING YOUR HONDA.

Many different factors will influence your decision whether to garage your new Honda or not.

If the garage is poorly ventilated or damp from driving the car in and out when wet or covered with snow, it is probably better to keep the car outdoors. This is particularly true when the temperature is below freezing. However, if the car is used less often and the garage is kept clean and dry, you should keep it garaged.

#### ALLOY WHEELS

Clean your Honda's aluminum alloy wheels as you do the rest of the exterior. Only use a mild, non-antibacterial detergent and soft brush or sponge to clean the wheels, and rinse them thoroughly. The wheels have a protective clear-coat that keeps the aluminum from corroding and tarnishing. Using harsh chemicals, including some commercial wheel cleaners, or stiff brushes can damage this clear-coat.

#### CARPETS

Vacuum the carpeting frequently to remove dirt. Use a foam-type carpet cleaner. Follow the instructions that come with the cleaner, applying it with a sponge or soft brush. Keep the carpeting as dry as possible by not adding water to the foam.

#### SEAT BELTS

If your seat belts get dirty, you can use a soft brush with a mixture of mild non-antibacterial soap and warm water to clean them. **Do not use bleach, dye, or cleaning solvents.** They can weaken the belt material. Let the belts air-dry before you use the car. You can use a clothes pin or binder clip fastener to keep the belt extended until it dries.

#### **FABRICS**

Vacuum dirt and dust out of the material frequently. For general cleaning, use a solution of mild soap and lukewarm water, letting it air dry. To clean off hard to remove spots, use a commercially available fabric cleaner. Test it on a hidden area of fabric first, to make sure it does not bleach or stain the fabric. Follow the instructions that come with the cleaner.

#### VINYL SURFACES

Remove dirt and dust with a vacuum cleaner. Wipe the vinyl with a soft cloth dampened in a solution of mild soap and water. Use the same solution with a softbristle brush on more difficult spots. You can also use commercially available spray or foam-type vinyl cleaners.

#### **WINDOWS**

Clean the windows, inside and out, with a commercially available glass cleaner. You can also use a mixture of one part white vinegar to ten parts water. This will remove the haze that builds up on the inside of the windows. Use a soft cloth or paper towels to clean all glass and clear plastic surfaces. The rear window defogger wires are bonded to the inside of the glass. Wiping vigorously up and down can dislodge and break the defogger wires. When cleaning the window, use gentle pressure and wipe side to side.

### The Parts And Service Your Honda Started With Are The Best To Stay With.

To STRANGERS.

No one has the investment in genuine Honda parts, or a staff with the cumulative years of Honda service experience your Honda dealer does. That's a tremendous investment. Take advantage of it, and it can also be an investment that rewards you handsomely.

For one thing, you'll always know that your Honda is getting nothing less than genuine, guaranteed Honda parts... designed by Honda for nothing less than the best fit and finish. And you can be sure they'll deliver all the performance and reliability that was engineered into your Honda in the first place.

The same thinking applies to your Honda dealer's service. Factory-trained technicians, using the latest diagnostic equipment and up-to-the-minute factory service bulletins, are simply better qualified to do a better job. And, of course, their work is guaranteed.

In terms of peace of mind, those two considerations alone are worth a great deal. And, when combined with your Honda dealer's highly competitive pricing, plus a regular

schedule of special promotions, chances are you'll also realize some substantial savings.

Then there's the established fact that people who maintain their Honda to original equipment standards can expect fewer mechanical problems plus more value for their Honda at trade-in time.

This may make you feel uncomfortably like a captive audience, but we simply can't guarantee the quality of another manufacturer's parts or the calibre of someone else's service.

It all comes down to this. We set very high standards for the vehicles we manufacture as well as our replacement parts and service. Chances are, those high standards are one of the reasons you chose Honda in the first place. So, why risk compromising them now that

you are a new Honda owner?

Your Honda dealer offers parts and service at very competitive prices. And along with it, quality you can count on. So keep the percentages in your favour by keeping your Honda 100% Honda.



### Preventive Maintenance. The Little Things You Do Can Add Up To A Lot.

#### RECOMMENDED MAINTENANCE SCHEDULE

Some parts of your new Honda will require servicing and replacement more regularly than others. Keeping your Honda's maintenance on schedule also keeps your warranties valid.

PLEASE FOLLOW THE MAINTENANCE REQUIREMENTS LISTED IN THE OWNER'S MANUAL, AS INDICATED BY YOUR VEHICLE'S MAINTENANCE MINDER (IF EQUIPPED) OR VISIT WWW.HONDA.CA IN THE OWNERS SECTION, CLICK ON MAINTENANCE CALCULATOR.

Between visits to your Honda dealer for scheduled maintenance, your Honda will respond most positively to a little care and attention from you. Here are a few things you can do to help reduce the possibility of future repairs.

#### 1. WASH WITH CARE.

Caked up mud and salt on the underbody are a prime cause of body corrosion. So, take care to flush out the underbody with a garden hose or at the car wash. The chart on page 32 shows key areas you shouldn't overlook.

#### 2. THE FIRST STEP IN PROTECTING YOUR FINISH.

Twice a year you should give your Honda a good waxing. This will help protect the finish. Always wax your Honda in the shade when the paint surface is cool. Covering over exposed metal helps prevent rust. So, if you find any minor scratches in the paint, your Honda dealer has touch-up paint to match your Honda's body colour. Dirt embedded in fabric causes it to wear more quickly, so it's a good idea to shampoo your Honda's interior occasionally - just like you do your home furniture.

#### 3. DON'T OVERLOOK LOOKING UNDER THE HOOD.

All vehicle engines tend to consume a little engine oil. This varies depending on your driving habits and the type of driving you do. Every second gas-up, it's wise to check your Honda's oil level. If you use a "self-serve" gas station, check the oil yourself.

#### 4. MAINTAIN ENGINE EFFICIENCY. CHECK YOUR COOLANT.

The water and anti-freeze in your Honda's cooling system helps keep it running at the proper and most efficient temperature. This mixture evaporates slowly, therefore it should be checked periodically. Before the winter season, let your Honda dealer check the quality of your anti-freeze and restore it to its proper strength.

#### 5. A DIRTY AIR FILTER COSTS PERFORMANCE.

Your Honda's engine needs a good supply of air for efficient fuel combustion. Over time, its air filter can become clogged, reducing performance and fuel economy. Ask your Honda dealer to inspect and replace this filter according to your maintenance schedule, especially if you do most of your driving on dusty roads.

#### 6. FRESH WIPERS MAKE A CLEAN SWEEP.

Windshield wipers wear out through use and damage from the sun's ultra-violet rays. Because clear vision is essential to good driving, check your wipers from time to time. Your Honda dealer will have exact replacements if and when you need them. It's also a good idea to carry a spare.

#### 7. CLEAR THE ROAD AHEAD.

Always keep your windshield washer reservoir topped up. And, periodically inspect the washer jets to make sure they're free of dirt and in good operating condition.

#### 8. WORN TIRES WARN OF OTHER PROBLEMS.

Tires that are over-inflated or under-inflated will not only have a negative effect on your Honda's precise handling, they'll also wear unevenly. Check your tires occasionally to see that they are inflated to the level recommended in your owner's manual. Check for uneven tread wear. It's a sign that precision adjustments are needed. Also, be sure to have your Honda dealer rotate your tires regularly to help extend tread life.

#### 9. A QUESTION OF ADDITIVES.

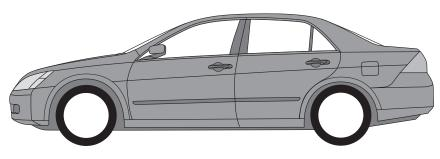
Your Honda vehicle does not require any oil additives. Oil additives may adversely affect your engine's or transmission's performance and durability. Additionally, your Honda does not require the use of rust inhibitors or other additives in its cooling system. The use of these products may not be compatible with the coolant or engine components. The use of fuel additives, or fuel injector cleaners is not part of the recommended maintenance schedule and is not required.

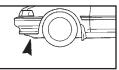
#### ORIGINAL EQUIPMENT MEANS ORIGINAL QUALITY.

Genuine Honda parts are the same as those which came with your new Honda. So their fit, quality and performance will be nothing less than Honda perfect. Your Honda dealer always has a good stock on hand for overthe-counter quick replacement when you need them.

### A Good Wash Up Keeps Rust Down.

Eliminate build-ups of dirt and salt from your Honda's underbody, and you'll be doing a lot to help eliminate rust. Here are the prime locations that need a good hosing out from time to time.

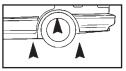




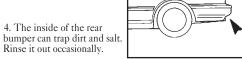
1. The area above the subframe may be washed out through access under the hood and from under the vehicle.

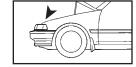


2. Wash the inside of the front and rear wheelhousings to prevent dirt and salt build-up.



3. Dirt and salt tend to build up on control arm pivot mounts. A blast from your garden hose will keep them clear.





5. Spray the radiator fins from the back side to rinse away salt and sand that may accumulate in the radiator fins.

### Dealers / Répertoire des concessionnaires

For up-to-date dealer listings visit www.honda.ca

Pour une liste à jour des concessionnaires, visitez notre site www.honda.ca

Province/City Postal Code Province/Ville Code postal	Address Adresse	Telephone/Fax Téléphone/Fax	Province/City Province/Ville	Postal Code Code postal	Address Adresse	Telephone/Fax Téléphone/Fax
ALBERTA			MEDICINE HAT	T1B 4R7	SUN VALLEY HONDA 16 STRACHAN COURT EAST	PHONE 403-526-0626 FAX 403-529-9729
AIRDRIE T4B 3G.	5 AIRDRIE HONDA 2971 MAIN STREET S.W.	PHONE 403-945-8808 FAX 403-945-4839	MORINVILLE	T8R 1K6	FRONTIER HONDA 8704 - 100TH STREET	PHONE 780-939-3670 FAX 780-939-5306
BROOKS T1R 0V	HONDA MAGIC 1240 - 2ND A STREET WEST	PHONE 403-362-8666 FAX 403-362-6454	OKOTOKS	T1S 0H9	OKOTOKS HONDA 100 NORTHGATE BLVD.	PHONE 403-652-7324 FAX 403-652-1230
CALGARY T2J 7J5	CALGARY HONDA 11700 LAKE FRASER DRIVE S.E.	PHONE 403-253-6531 FAX 403-253-6572	RED DEER	T4R 2N7	HONDA RED DEER SALES 1824 - 49TH AVENUE	PHONE 403-347-7700 FAX 403-342-4411
CALGARY T2A 2N	3 T&T HONDA 888 MERIDIAN ROAD N.E.	PHONE 403-291-1444 FAX 403-291-4995	SHERWOOD PAI	RK T8H 2N1	SHERWOOD HONDA 30 AUTOMALL DRIVE	PHONE 780-417-0005 FAX 780-417-9772
CALGARY T3E 6W	4 HONDA WEST 55 GLENBROOK PLACE S.W.	PHONE 403-249-9100 FAX 403-685-6224	BRITISH COLUME	BIA / COLOM	BIE-BRITANNIQUE	
CALGARY T3R 1R	WILLAGE HONDA 7663 110TH AVENUE N.W.	PHONE 403-239-3900 FAX 403-239-4233	ABBOTSFORD	V2T 5M1	THE HONDA WAY 30150 AUTO MALL DR.	PHONE 604-857-1430 FAX 604-857-9146
EDMONTON T5S 0B9	GO HONDA 10220 - 184TH STREET	PHONE 780-483-4024 FAX 780-489-5729	BURNABY	V5C 2K7	HAPPY HONDA AUTO 4780 EAST HASTINGS ST.	PHONE 604-294-2111 FAX 604-294-8666
EDMONTON T5E 6M	7 ALBERTA HONDA 9525 - 127TH AVENUE	PHONE 780-474-8595 FAX 780-474-0792	BURNABY	V5E 1E6	OPENROAD HONDA 6984 KINGSWAY	PHONE 604-525-4667 FAX 604-525-8692
EDMONTON T6E 6S9	WHEATON HONDA 9688 - 34TH AVENUE	PHONE 780-463-7888 FAX 780-430-0373	CAMPBELL RIV	ER V9W 2H4	CAMPBELL RIVER HONDA 2773 NORTH ISLAND HWY.	PHONE 250-286-0641 FAX 250-286-0670
EDSON T7E 1T	B EDSON HONDA 5123 - 4TH AVENUE	PHONE 780-723-6601 FAX 780-723-3611	CASTLEGAR	V1N 1H9	GLACIER HONDA 1602 COLUMBIA AVE.	PHONE 250-365-4845 FAX 250-365-4865
GRANDE PRAIRIE T8V 4H	NORTHGATE HONDA 13116 - 100TH STREET	PHONE 780-532-8010 FAX 780-539-1670	CHILLIWACK	V2R 0G5	MURRAY HONDA CHILLIWACK 44954 YALE R.W.	PHONE 604-792-2724 FAX 604-792-9206
LETHBRIDGE T1J 4V1	MCFADDEN HONDA 3405 - 2ND AVENUE S.	PHONE 403-327-7250 FAX 403-320-9266	COURTENAY	V9N 3P7	ISLAND HONDA 1025 COMOX ROAD	PHONE 250-338-7761 FAX 250-338-0400
LLOYDMINSTER T9V 2W	7 LLOYDMINSTER HONDA 1904 - 50TH AVE.	PHONE 780-875-8355 FAX 780-875-5531	CRANBROOK	V1C 3Y6	SPRING HONDA 1027 VICTORIA AVE. N.	PHONE 250-489-4711 FAX 250-489-4307

Province/City Province/Ville	Postal Code Code postal	Address Adresse	Telephone/Fax Téléphone/Fax	Province/City Province/Ville	Postal Code Code postal	Address Adresse	Telephone/Fax Téléphone/Fax
DUNCAN	V9L 6C1	DISCOVERY HONDA 6466 BELL MCKINNON ROAD	PHONE 250-748-5814 FAX 250-748-2812	TERRACE	V8G 1J8	TERRACE HONDA SALES 4534 KEITH AVENUE	PHONE 250-638-8171 FAX 250-638-8175
FORT ST. JOHN	V1J 1X1	REVOLUTION HONDA 8708 - 100TH AVENUE	PHONE 250-785-1293 FAX 250-787-0377	VANCOUVER	V6J 3J1	CARTER HONDA 2390 BURRARD STREET	PHONE 604-736-2821 FAX 604-736-2567
KAMLOOPS	V2H 1N6	KAMLOOPS HONDA CARS 1308 JOSEP WAY	PHONE 250-374-2688 FAX 250-374-3656	VANCOUVER	V5T 3J6	KINGSWAY HONDA 368 KINGSWAY	PHONE 604-873-3676 FAX 604-873-6286
KELOWNA	V1X 7X5	HARMONY HONDA 2550 ENTERPRISE WAY	PHONE 250-860-6500 FAX 250-860-6562	VANCOUVER	V6P 5Z1	VANCOUVER HONDA 850 S.W. MARINE DRIVE	PHONE 604-324-6666 FAX 604-324-1612
MAPLE RIDGE	V2X 2P9	MARV JONES HONDA 20611 LOUGHEED HWY.	PHONE 604-465-5464 FAX 604-465-4128	VERNON	V1B 3R4	BANNISTER HONDA 6425 HIGHWAY 97 NORTH	PHONE 250-545-0531 FAX 250-545-0566
NANAIMO	V9T 3L2	NANAIMO HONDA CARS 2535 BOWEN ROAD	PHONE 250-758-3361 FAX 250-758-0323	VICTORIA	V8T 5C8	CAMPUS HONDA 506 FINLAYSON STREET	PHONE 250-388-6921 FAX 250-388-7968
N. VANCOUVER	V7P 3R8	PACIFIC HONDA 816 AUTOMALL DR.	PHONE 604-984-0331 FAX 604-986-2154	WILLIAMS LAKE	E V2G 2M2	RANCHLAND HONDA 550 N. 11TH AVENUE	PHONE 250-398-8279 FAX 250-398-8289
DENTELOTION	1/04 73 Id	DENTEROTON HONDA	DITONE 250 402 0100	MANITOBA			
PENTICTON	V2A 7N1	PENTICTON HONDA 510 DUNCAN AVENUE W.	PHONE 250-492-0100 FAX 250-492-6262	BRANDON	R7B 4E7	FORMAN HONDA 2080 CURRIE BLVD.	PHONE 204-725-1530 FAX 204-726-4651
PORT MOODY	V3H 1W3	WESTWOOD HONDA 2400 BARNET HWY.	PHONE 604-461-0633 FAX 604-461-1181	STEINBACH	R5G 1T4	HARVEST HONDA 144 PROVINCIAL TRUCK HWY 12 I	PHONE 204-326-1311
PRINCE GEORG	E V2N 0C3	WOOD WHEATON HONDA 2500 RANGE ROAD	PHONE 250-562-9391 FAX 250-562-5151	WINKLER	R6W 4B3	SOUTHLAND HONDA P.O. BOX 1326 784 CENTENNIAL S	PHONE 204-325-7899
RICHMOND	V6V 1W8	RICHMOND HONDA 13600 SMALLWOOD PLACE	PHONE 604-207-1888 FAX 604-270-8743	WINNIPEG	R3T 6A9	WINNIPEG HONDA 900-1717 WAVERLY ST.	PHONE 204-261-9580 FAX 204-275-0886
SURREY	V3S 6K1	JONKER HONDA 19515 LANGLEY BY-PASS	PHONE 604-530-6281 FAX 604-530-9963	WINNIPEG	R3K 2H5	BIRCHWOOD HONDA WEST 75 - 3965 PORTAGE AVE.	PHONE 204-888-2277 FAX 204-831-4246
SURREY	V4P 1H5	WHITE ROCK HONDA 2466 KING GEORGE HWY.	PHONE 604-536-2111 FAX 604-536-2841	WINNIPEG	R2C 3B2	BIRCHWOOD HONDA 1401 REGENT AVENUE WEST	PHONE 204-661-6644 FAX 204-663-9391
SURREY	V3R 3P3	SURREY HONDA 15291 FRASER HWY.	PHONE 604-583-7421 FAX 604-589-6880	WINNIPEG	R2P 2T9	CROWN HONDA 2610 MCPHILLIPS STREET	PHONE 204-284-6632 FAX 204-594-9228

Province/City Province/Ville	Postal Code Code postal	Address Adresse	Telephone/Fax Téléphone/Fax	Province/City Province/Ville	Postal Code Code postal	Address Adresse	Telephone/Fax Téléphone/Fax	
NEW BRUNSWIC	CK / NOUVEA	U-BRUNSWICK		NOVA SCOTIA / NOUVELLE-ÉCOSSE				
BATHURST	E2A 7K2	BATHURST HONDA 2300 ST. PETER AVENUE	PHONE 506-548-4569 FAX 506-548-3032	AMHERST	B4H 4A1	CUMBERLAND HONDA 110 SOUTH ALBION ST.	PHONE 902-667-3844 FAX 902-667-4041	
EDMUNDSTON	E3V 2K7	EDMUNDSTON HONDA 475 VICTORIA STREET	PHONE 506-739-7716 FAX 506-739-7719	BIBLE HILL	B2N 4G9	CENTURY HONDA 126 MAIN STREET	PHONE 902-897-1700 FAX 902-897-1717	
FREDERICTON	E3B 5C8	SUTHERLAND HONDA P.O. BOX 1177, 911 HANWELL ROA	PHONE 506-452-1155 D FAX 506-452-2280	BRIDGEWATER	B4V 2H2	BRIDGEWATER HONDA 366 DUFFERIN STREET	PHONE 902-543-7796 FAX 902-543-4824	
MONCTON	E1E 4S7	MONCTON HONDA 1820 MAIN STREET	PHONE 506-857-2950 FAX 506-857-2355	DARTMOUTH	B2W 6K1	PORTLAND STREET HONDA 36 BAKER DRIVE	PHONE 902-435-3330 FAX 902-435-9652	
MIRAMICHI	E1V 6S2	MIRAMICHI HONDA 2300 KING GEORGE HWY.	PHONE 506-622-6852 FAX 506-622-6853	HALIFAX	B3K 5S3	COLONIAL HONDA BOX 9439 STN A, #2657 ROBIE ST.	PHONE 902-453-1940 FAX 902-453-1556	
SAINT-JOHN	E2H 2H6	FUNDY HONDA 733 ROTHESAY AVE.	PHONE 506-633-1333 FAX 506-634-6949	KENTVILLE	B4N 3X9	KINGS COUNTY HONDA P.O. BOX 762, 933 PARK STREET	PHONE 902-679-0029 FAX 902-679-0014	
WOODSTOCK	E7M 5G5	VALLEY HONDA 329 CONNELL STREET	PHONE 506-328-6648 FAX 506-328-8445	NEW GLASGOW	B2H 2J6	CEILIDH HONDA 393 WESTVILLE ROAD	PHONE 902-752-1330 FAX 902-752-3724	
NEWFOUNDLAN	ID / TERRE-NE	EUVE		PORT HAWKESBURY	B9A 3K8	PORT HONDA 11 MACINNIS ROAD	PHONE 902-625-2700 FAX 902-625-2702	
CLARENVILLE	A5A 2C3	CLARENVILLE HONDA 19 SHOAL HARBOUR DRIVE.	PHONE 709-466-3245 FAX 709-466-3280	SYDNEY	B1S 1A5	RAMSAY'S HONDA 229 KINGS ROAD	PHONE 902-539-0112 FAX 902-539-0052	
CORNER BROOM	K A2H 6T2	FAIRWAY HONDA BOX 1156, #30 CONFEDERATION DR.	PHONE 709-634-8881 FAX 709-634-8911	YARMOUTH	B5A 4A8	BRUCE HONDA 166 STARRS ROAD	PHONE 902-742-2575 FAX 902-742-9150	
GANDER	A1V 1W8	SIMMONS HONDA P.O. BOX 475, #461 JAMES BLVD.	PHONE 709-256-3415 FAX 709-256-7082	ONTARIO				
ST. JOHN'S	A1B 4G8	CITY HONDA BOX 28059, #547 KENMOUNT RD.	PHONE 709-579-1999 FAX 709-579-2071	BARRIE	L4N 9H6	BARRIE HONDA 80 MAPLEVIEW DRIVE WEST	PHONE 705-733-2100 FAX 705-733-3448	
GRAND-FALLS- WINDSOR	A2B 1J2	JIM PENNEY HONDA 2 PRINCESS DRIVE	PHONE 709-489-0955 FAX 709-489-0954	BELLEVILLE	K8N 4Z2	WEST CITY HONDA 670 DUNDAS ST. WEST	PHONE 613-962-9514 FAX 613-962-0764	

Province/City Province/Ville	Postal Code Code postal	Address Adresse	Telephone/Fax Téléphone/Fax	Province/City Province/Ville	Postal Code Code postal	Address Adresse	Telephone/Fax Téléphone/Fax
BOLTON	L7E 4E9	BOLTON HONDA 65 PILLSWORTH ROAD.	PHONE 905-457-0888 FAX 905-951-0880	GUELPH	N1K 1C9	OLYMPIC HONDA 995 WOODLAWN ROAD WEST	PHONE 519-836-0640 FAX 519-836-1953
BOWMANVILLE	L1C 5M2	CLARINGTON HONDA 29 SPICER SQUARE.	PHONE 905-697-2333 FAX 905-697-2327	HAMILTON	L8E 1H8	IMAGE HONDA 155 CENTENNIAL PKWY. N.	PHONE 905-561-4100 FAX 905-561-9028
BRAMPTON	L7A 2Y4	CLASSIC HONDA 30 VAN KIRK DRIVE	PHONE 905-454-1434 FAX 905-454-5013	HAMILTON	L9B 1K2	STERLING HONDA 1495 UPPER JAMES ST.	PHONE 905-574-3200 FAX 905-574-0321
BRAMPTON	L6S 0C2	FAMILY HONDA 4 MARITIME ONTARIO BLVD.	PHONE 905-595-4500 FAX 905-595-4499	HANOVER	N4N 2G9	HANOVER HONDA 150 - 7TH AVENUE	PHONE 519-364-1010 FAX 519-364-7205
BRANTFORD	N3T 5L8	BRANTFORD HONDA 378 KING GEORGE ROAD, R.R.#6	PHONE 519-753-3168 FAX 519-759-1963	HAWKESBURY	K6A 2R2	HAWKESBURY HONDA 455 COUNTY ROAD 17	PHONE 613-632-5222 FAX 613-636-0401
BROCKVILLE	K6V 5W1	BROCKVILLE HONDA 1880 HIGHWAY 2 EAST	PHONE 613-342-5630 FAX 613-345-7002	HUNTSVILLE	P1H 0A2	HUNTSVILLE HONDA 8 OTT DRIVE	PHONE 705-789-5333 FAX 705-789-2347
BURLINGTON	L7L 0C1	HALTON HONDA 4100 HARVESTER ROAD	PHONE 905-632-5371 FAX 905-632-7604	KANATA	K2V 1E2	KANATA HONDA 2500 PALLADIUM DR., UNIT 800	PHONE 613-591-3311 FAX 613-591-1333
CAMBRIDGE	N1R 3H8	CAMBRIDGE CENTRE HONDA 227 HESPELER ROAD	PHONE 519-623-5991 FAX 519-623-9545	KENORA	P9N 0B2	OLSON HONDA 1101 RAILWAY ST. SITE 200 C9	PHONE 807-468-5666 FAX 807-468-6815
CHATHAM	N7M 1P9	HONDA HOUSE 384 RICHMOND STREET	PHONE 519-354-5530 FAX 519-354-2288	KINGSTON	K7P 0K5	KINGSTON HONDA 2839 PRINCESS STREET	PHONE 613-634-2333 FAX 613-634-0012
COBOURG	K9A 5V2	COBOURG HONDA 844 DIVISION STREET	PHONE 905-372-5445 FAX 905-372-4404	KITCHENER	N2P 2G5	KITCHENER HONDA 3800 KING STREET EAST	PHONE 519-744-4119 FAX 519-744-5292
COLLINGWOOD	D L9Y 3Z1	BLUE MOUNTAIN HONDA 12 EVA CRES. BOX 2230 - RR2	PHONE 705-445-4405 FAX 705-445-8843	LINDSAY	K9V 4W9	KAWARTHA LAKES HONDA 4 HARVEST ST.	PHONE 705-324-1111 FAX 705-324-7022
CORNWALL	K6J 4P4	CORNWALL HONDA 1200 BROOKDALE AVENUE	PHONE 613-933-7558 FAX 613-933-8919	LISTOWEL	N4W 1M5	LISTOWEL HONDA 1020 WALLACE AVENUE N.	PHONE 519-291-2490 FAX 519-291-2494
GEORGETOWN	L7G 4B5	GEORGETOWN HONDA 316 GUELPH STREET	PHONE 905-873-1818 FAX 905-873-8246	LONDON	N6J 2N4	LONDON HONDA CAR SALES 560 WHARNCLIFFE ROAD SOUTH	PHONE 519-649-0889 FAX 519-649-1811
GODERICH	N7A 3X8	GODERICH HONDA 500 HURON ROAD	PHONE 519-524-2131 FAX 519-524-4259	LONDON	N6H 1T9	WESTGATE HONDA 680 OXFORD STREET WEST	PHONE 519-472-4890 FAX 519-472-9165

Province/City Province/Ville	Postal Code Code postal	Address Adresse	Telephone/Fax Téléphone/Fax	Province/City Province/Ville	Postal Code Code postal	Address Adresse	Telephone/Fax Téléphone/Fax
MARKHAM	L3R 9S6	MARKHAM HONDA 8220 Kennedy Rd.	PHONE 905-477-2451 FAX 905-477-0797	OTONABEE- SOUTH MONAGHA	K9J 6X7 AN	TRENT VALLEY HONDA 851 HWY. 7, R.R. #8	PHONE 705-748-2777 FAX 705-748-0262
MIDLAND	L4R 0B8	MIDLAND HONDA RR#1 868 KING STREET, BOX 18	PHONE 705-526-1344 FAX 705-526-1563	OTTAWA	K1T 1M8	HUNT CLUB HONDA 2555 BANK STREET	PHONE 613-526-5202 FAX 613-526-5210
MILTON	L9T 2Y5	TEAM HONDA OF MILTON 170 STEELES AVE, E.	PHONE 905-864-8588 FAX 905-684-7192	OTTAWA	K1S 2E7	DOW HONDA 845 CARLING AVENUE	PHONE 613-237-2777 FAX 613-237-0229
MISSISSAUGA	L4W 4N3	IDEAL HONDA 5500C DIXIE ROAD	PHONE 905-238-3480 FAX 905-238-0502	OTTAWA	K1K 3B7	CIVIC MOTORS LTD. 1171 ST. LAURENT BLVD.	PHONE 613-741-6676 FAX 613-741-7709
MISSISSAUGA	L5A 1W9	READY HONDA 230 DUNDAS STREET EAST	PHONE 905-896-3500 FAX 905-896-0759	OTTAWA	K2B 6R1	OTTAWA HONDA 955 RICHMOND ROAD	PHONE 613-726-0333 FAX 613-728-0995
MISSISSAUGA	L5L 1X3	MISSISSAUGA HONDA 2380 motorway blvd.	PHONE 905-828-1650 FAX 905-828-5751	OWEN SOUND	N4K 5W9	OWEN SOUND HONDA P.O. BOX 820, R.R. #5, SUNSET STI	PHONE 519-371-4040 RIP FAX 519-371-4047
MISSISSAUGA	L5N 3K6	MEADOWVALE HONDA 2210 BATTLEFORD ROAD	PHONE 905-567-8881 FAX 905-567-7404	PEMBROKE	K8A 7A5	PEMBROKE HONDA 1405 PEMBROKE ST. WEST	PHONE 613-735-6835 FAX 613-732-4592
MONO	L9W 6J1	ORANGEVILLE HONDA 207187 HIGHWAY 9	PHONE 519-941-6221 905-453-6411	PICKERING	L1V 3N7	PICKERING HONDA 575 KINGSTON ROAD	PHONE 905-831-5400 FAX 905-831-3381
NEWMARKET	L3Y 4W3	NEWMARKET HONDA	FAX 519-941-1375 PHONE 905-898-4500	REXDALE	M9W 1R6	CASTLE HONDA 370 REXDALE BLVD.	PHONE 416-745-7060 FAX 416-745-7067
	201 1110	P.O. BOX 150 75 MULOCK DRIVE	416-798-7854 FAX 905-898-7955	RICHMOND HIL	L L4C 7A5	RICHMOND HILL HONDA 77-16TH AVENUE	PHONE 905-731-8899 FAX 905-731-9066
NIAGARA FALL	S L2G 5V7	HAMBURG HONDA 7227 DORCHESTER ROAD	PHONE 905-357-2471 FAX 905-357-5400	SARNIA	N7T 1M8	AUTO HOUSE HONDA 755 CONFEDERATION ROAD	PHONE 519-344-1123 FAX 519-344-6979
NORTH BAY	P1A 0C5	NORTHERN HONDA AUTO 1401 SEYMOUR STREET	PHONE 705-476-0206 FAX 705-476-5490	SAULT STE. MARIE	P6B 2T9	GREAT LAKES HONDA 415 PIM STREET	PHONE 705-949-7222 FAX 705-949-7234
OAKVILLE	L6H 2Y7	OAKVILLE HONDA 500 IROQUOIS SHORES RD.	PHONE 905-844-9831 FAX 905-844-8005	SCARBOROUGH	M1E 2M8	ACTION HONDA 4334 KINGSTON ROAD	PHONE 416-281-1234 FAX 416-287-0684
ORILLIA	L3V 6H1	DALT'S HONDA 500 MEMORIAL DRIVE	PHONE 705-325-2396 FAX 705-325-4681	SCARBOROUGH	M1B 2W4	FORMULA HONDA 2240 Markham Road	PHONE 416-754-4555 FAX 416-754-9465

Province/City Province/Ville	Postal Code Code postal	Address Adresse	Telephone/Fax Téléphone/Fax	Province/City Province/Ville	Postal Code Code postal	Address Adresse	Telephone/Fax Téléphone/Fax
SCARBOROUGH	M1P 2W8	ROADSPORT HONDA 940 ELLESMERE ROAD	PHONE 416-291-9501 FAX 416-291-9555	WATERLOO	N2L 5Z6	WATERLOO HONDA 545 KING STREET NORTH	PHONE 519-746-4120 FAX 519-746-7337
SIMCOE	N3Y 2N4	SIMCOE HONDA "92" 443 QUEENSWAY WEST	PHONE 519-426-9050 FAX 519-426-9052	WELLAND	L3C 5J1	WELLAND HONDA 16 LINCOLN STREET W.	PHONE 905-734-3483 FAX 905-734-7302
SMITH FALLS	K7A 4S9	RALLY HONDA BOX 39, HWY. 15 NORTH	PHONE 613-283-1880 FAX 613-283-0673	WHITBY	L1N 9Z1	WHITBY-OSHAWA HONDA 300 THICKSON RD. S.	PHONE 905-666-1772 905-686-1745 FAX 905-666-4571
ST. CATHARINE	S L2N 4H3	HENLEY HONDA 308 LAKE STREET	PHONE 905-934-3379 FAX 905-646-8924	WINDSOR	N8T 1E6	WINDSOR HONDA 7180 TECUMSEH ROAD EAST	PHONE 519-945-8100 FAX 519-945-2188
STRATFORD	N5A 6S5	STRATFORD HONDA R. R. #4 ONTARIO ST. HWY. 7&8	PHONE 519-271-2793 FAX 519-273-0984	WOODBRIDGE	L4L 1T5	NUMBER 7 HONDA 5555 HWY. #7	PHONE 905-851-2258 FAX 905-851-4351
SUDBURY	P3B 2E5	PALLADINO HONDA 990 THE KINGSWAY	PHONE 705-673-6733 FAX 705-673-1093	WOODSTOCK	N4S 8W3	DUBOIS HONDA 1175 DUNDAS STREET EAST	PHONE 519-539-7457 FAX 519-539-3084
THUNDER BAY	P7B 3Y4	GORE MOTORS 361 MEMORIAL AVENUE	PHONE 807-345-0902 FAX 807-345-6013	PRINCE EDWARD	ISLAND / ÎL	E-DU-PRINCE-ÉDOUARD	
TIMMINS	P4R 1A3	TIMMINS HONDA 1255 RIVERSIDE DRIVE	PHONE 705-264-1235 FAX 705-268-7114	CHARLOTTETO	OWN C1E 1R3	CAPITAL HONDA 40 LOWER MALPEQUE RD.	PHONE 902-566-1101 FAX 902-566-3824
THORNHILL	L4J1A1	SISLEY FOR HONDA 88 STEELES AVE. WEST	PHONE 905-695-8888 FAX 905-695-8880	SUMMERSIDE	C1N 3Z7	CENTENNIAL HONDA 610 SOUTH DRIVE	PHONE 902-436-9158 FAX 902-436-3357
TORONTO	M6A 2V1	MIDTOWN HONDA 3400 DUFFERIN STREET	PHONE 416-789-4101 FAX 416-789-0641	SASKATCHEWAN			
TORONTO	M5A 3T7	DOWNTOWN HONDA	PHONE 416-368-8181	MELFORT	S0E 1A0	THOMAS HONDA 2001 HWY. #65, BOX 195	PHONE 306-752-5663 FAX 306-752-4348
TORONTO	M8W 1N6	259 LAKESHORE BLVD. EAST LAKESHORE HONDA	FAX 416-368-1661 PHONE 416-252-0066	MOOSE JAW	S6H 1L4	WESTERN HONDA 1768 MAIN ST. NE	PHONE 306-693-5959 FAX 306-693-5656
		3526 LAKESHORE BLVD. W.	FAX 416-252-7477	PRINCE ALBERT	Γ S6V 6Z4	CARLTON HONDA 3065 - 6TH AVENUE EAST	PHONE 306-764-1838 FAX 306-922-1511
TORONTO	M4A 1J6	PARKWAY HONDA 1681 EGLINTON AVE. E.	PHONE 416-752-6666 FAX 416-752-6699	REGINA	S4R 8R8	REGINA HONDA	PHONE 306-525-1555
TORONTO	M4C 1K6	TORONTO HONDA 2300 DANFORTH AVENUE	PHONE 416-423-2300 FAX 416-423-4579	SASKATOON	S7K 4K1	789 BROAD ST. MEIDL HONDA	FAX 306-565-4300 PHONE 306-373-7477
VAUGHAN	L6A 4A1	MAPLE HONDA 89 AUTO VAUGHAN BLVD.	PHONE 905-832-1202 FAX 905-832-6969	SASKATOON	3/K 4KI	110A CIRCLE DRIVE E.	FAX 306-373-6026

Province/City Province/Ville	Postal Code Code postal	Address Adresse	Telephone/Fax Téléphone/Fax
SWIFT CURRE	NT S9H 4M6	REGIER HONDA BOX 1950, HWY. #1 - S. SERVICE RD	PHONE 306-773-3535 EAST FAX 306-773-4380
YORKTON	S3N 3P9	ROYAL HONDA 71 DRACUP STREET	PHONE 306-782-2262 FAX 306-752-4522
YUKON			
WHITEHORSE	Y1A 6T6	YUKON HONDA 1 CHILKOOT WAY	PHONE 867-668-4451 FAX 867-667-4464